EYES ON THE SKIES

- 400 YEARS OF TELESCOPIC DISCOVERY

Contents (w. Minimum durations)

0. Prelude (1:13)	3
1. New views of the skies (09:20)	4
2. Bigger is better (06:30)	25
3. Technology to the rescue (06:30)	
4. From silver to silicon (05:15)	64
5. Seeing the invisible (06:32)	77
6. Beyond Earth (06:39)	
7. What's next? (06:04)	110
8. Postlude (00:46)	124

Total duration: 59 MIN

Yellow background: narrator (voice over)

Blue background: presenter (Dr. J.)

Footage:

- <u>http://www.spacetelescope.org/videos/index.html</u>
- Cuillandre
- Gemini
- TWAN
- Bernd Pr.
- Palomar obs.
- NASA HD
- Stephane Guisard

Ι	Legend:
	No Image
	File downloaded, low resolution, questionable copyrights
	File downloaded, resolution medium, questionable copyrights
	File downloaded, good resolution, questionable copyrights
	File downloaded, rights good, resolution good
	File requested
	Contact information

0. Prelude (1:13)

00:00

[A5]

By taking our sense of sight far beyond the realm of our forebears' imagination, these wonderful instruments, the telescopes, open the way to a deeper and more perfect understanding of nature. —*René Descartes*, 1637

00:10 (1)

Narrator: For millennia mankind gazed out into the mesmerising night sky without recognising the stars of our own Milky Way Galaxy as other suns...

or the billions of sister galaxies making up the rest of our Universe...

...or that we are merely punctuation in the Universe's 13.7 billion year-long story.

With only our eyes as observing tools we had no means of finding solar systems around other stars, or of determining whether life exists elsewhere in the Universe.

00:38 Dr. J [1.1.a.3 or 1.a.1.5] Today we are well on our way to unravelling many of the mysteries of the Universe, living in what may be the most remarkable age of astronomical discovery.

I am Dr. J and I will be your guide to the

Stars moving above landscapes. No people. No telescopes. TWAN footage. Captivating. Deep. Cosmic. Back to our roots.



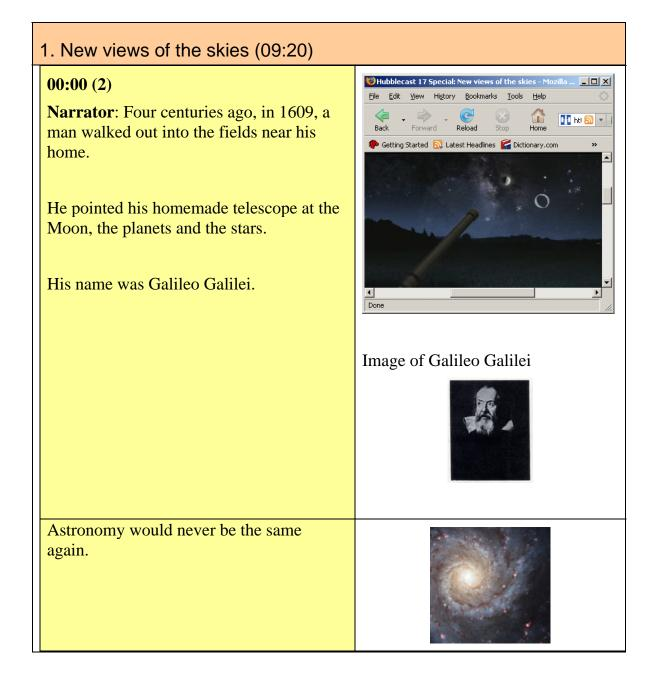




CFHT_FullMoon_1080p_Cuillandr e.avi (Credit: Canada-France-Hawaii Telescope / Coelum)

TITLE music

telescope – the amazing instrument that proved to be mankind's gateway to the Universe.	
0:53 TITLE SEQUENCE	
EYES ON THE SKIES The story of the telescope 01:13	



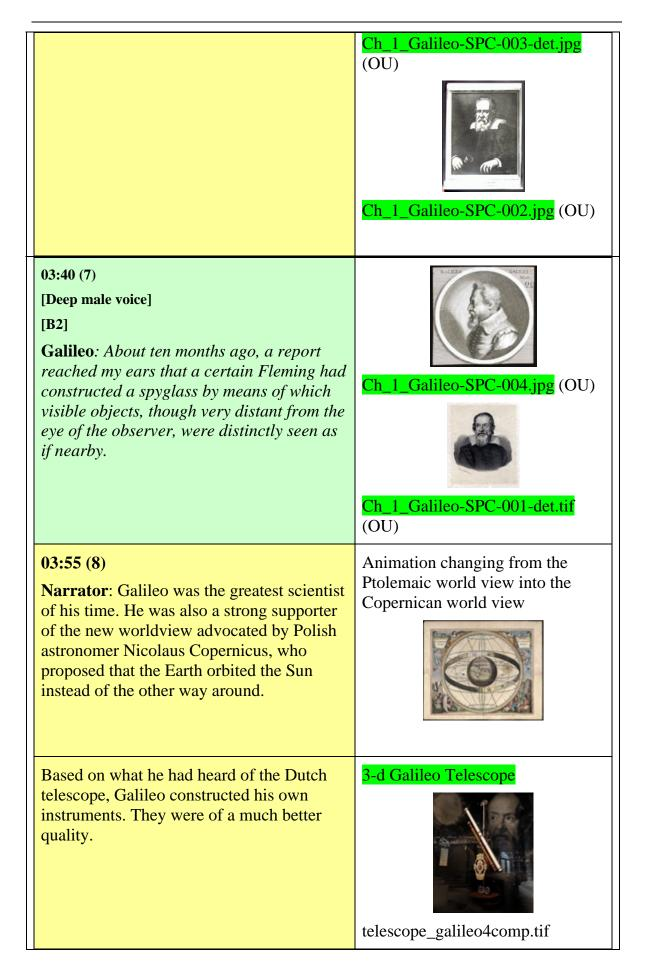


01:40 (3)	VLT video
Today, 400 years after Galileo first pointed a telescope to the skies, astronomers use giant mirrors on remote mountaintops to survey the heavens.	
	CFHT_Moonlight_720p_Cuillandre. avi (Credit: Canada-France-Hawaii Telescope / Coelum) NRAO DVD With GBT, ALMA and VLA
Radio telescopes collect faint chirps and whispers from outer space.	Australian Telescope Array
Scientists have even launched telescopes	Shuttle launch
into space, high above the disturbing effects of our atmosphere.	
And the view has been breathtaking!	
	[MUSIC UP – dramatic fanfare, celebration, earth shattering]
02:10 (4) (Take 1.6)	Dr. J. in Virtual Studio

Dr. J : However Galileo did not, in fact, invent the telescope. That credit goes to Hans Lipperhey, a slightly obscure Dutch- German spectacle maker. But Hans Lipperhey never used this telescope to look at the stars. Instead, he though his new invention would mainly benefit seafarers and soldiers.	H412034.jpg (Credit: Science Photo Library) See P. Borellus: De vero telescopii
Lipperhey came from Middelburg, then a large trading city in the fledgling Dutch Republic.	inventore, 1655 Zoom on Middelburg 2D View(s) of Middelburg. Marketplace noises
	(Middelburg_1657_Janssonius.jpg) Middelburg_22547_cleaned.tif
02:30 (5) (Take 5.3) In 1608 Lipperhey found that when viewing a distant object through a convex and a concave lens the object would be magnified, if the two lenses were placed at just the right distance from one another.	Simple animation: parchment paper extruded to tube with two lenses.
	Dissolve to 3D model of


	Lipperhey's telescope
The telescope was born!	Celebration sounds [aaahhh]
In September 1608 Lipperhey revealed his	Look at picture through a lens
new invention to Prince Maurits of the Netherlands.	(Middelburg_Stadhuis.JPG) (GNU)
[6] (Take 6.5)	Full screen:
He could not have chosen a more advantageous moment because at that time the Netherlands were embroiled in the 80 Years' War with Spain.	Scene(s) from 80-year war.
The new spyglass could magnify objects and so it could reveal enemy ships and troops that were too distant to be seen by the unaided eye. A very useful invention indeed!	Prince Maurice at the Battle of Nieuwpoort
	Ch.1_battle_of_Nieuwpoort.jpg
	Noise, cannons, screams, horses, weapons, the smell of gun smoke
But the Dutch government never granted Lipperhey a patent for his telescope.	Lipperhey's patent application. Nationaal Archief + p.15 in De Telescoop

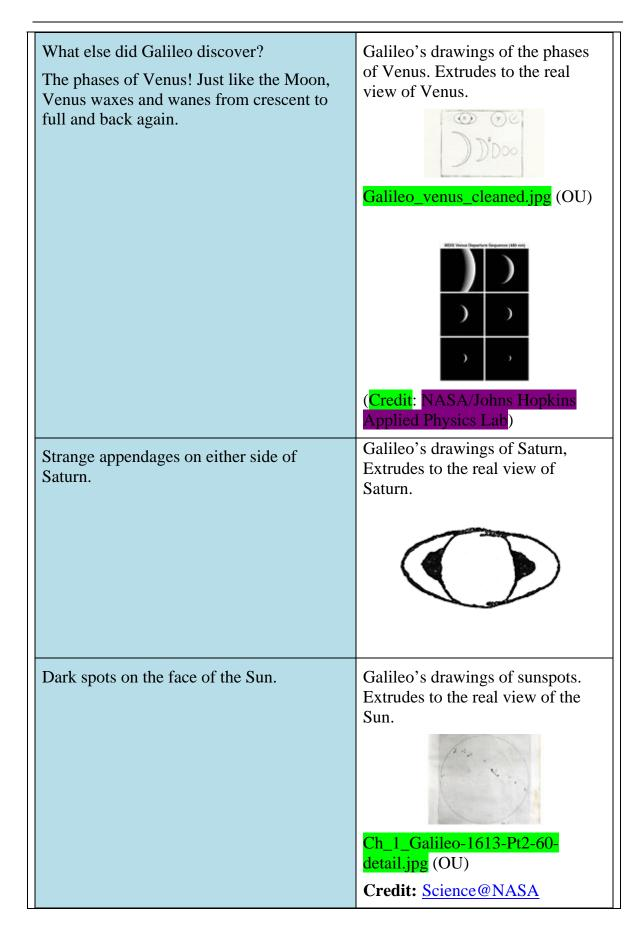
The reason was that other merchants also claimed the invention, especially Lipperhey's competitor Sacharias Janssen. The dispute was never resolved.	(Hans_Lipperhey_Patent_Application.jpg) (info@nationaalarchief.nl) USE PROPER CITATION Portrait of Janssen. Image: Comparison of the second sec
	ge5.html
And to this day, the true origins of the telescope remain shrouded in mystery.	The whole scene (of Dr. J. in Virtual Studio) slowly goes up in smoke.
03:30 (6)	Galileo's portrait.
Narrator : Italian astronomer Galileo Galilei, the father of modern physics, heard about the telescope and decided to build his own.	



04:15 [Deep male voice:] (9) [C2] Galileo: Finally, sparing neither labour nor expense, I succeeded in constructing for myself so excellent an instrument that objects seen by means of it appeared nearly one thousand times larger than when regarded with our natural vision.	USE MARTIN'S DRAWING The photo extrudes from a drawing on parchment to a 3D computer model of the telescope, slowly turning telescope_galileo4comp.tif
04:30 (10) Narrator : It was time to train his telescope on the heavens.	Image of Galileo Image
04:48 [Deep male voice:] (11) [D2] <i>I have been led to the opinion and</i> <i>conviction that the surface of the moon is</i> <i>not smooth, uniform, and precisely</i> <i>spherical as a great number of</i> <i>philosophers believe it to be, but is uneven,</i> <i>rough, and full of cavities and prominences,</i> <i>being not unlike the face of the Earth.</i>	Map of Padua and Padua night scene Galileo's drawings of the moon on old parchment

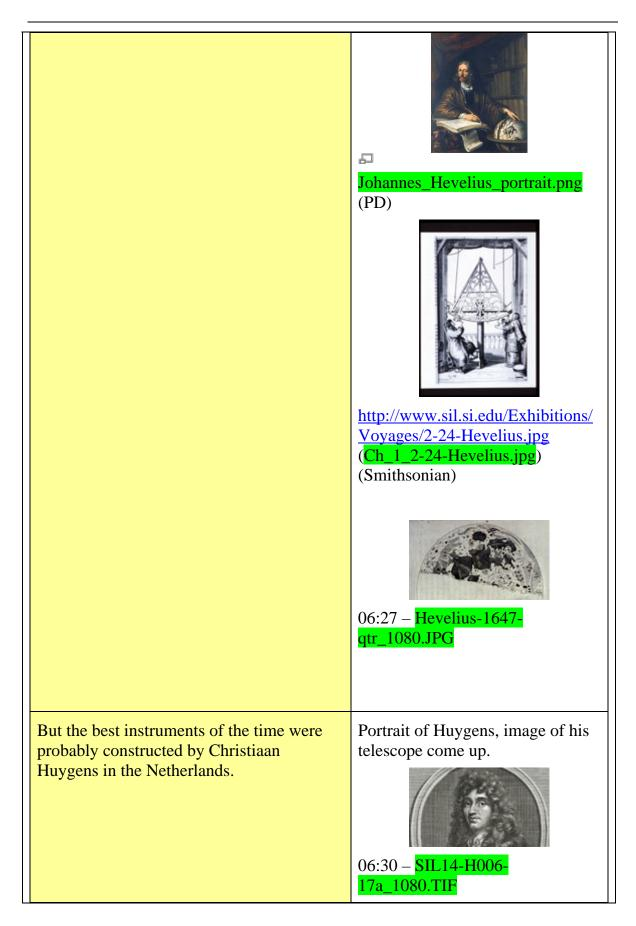
	Ch_1_Galileo_moon_4.tif
05:05 (12) (Take 12.1.1) Dr. J : A landscape of craters, mountains,	The parchment extrudes to the real Moon that flies past Dr. J
and valleys. A world like our own!	Credit for the images: NASA/Goddard Space Flight Center Scientific Visualization Studio.
	Ch_1_moonrot_still.2161.tif
A few weeks later, in January 1610, Galileo looked at Jupiter. Close to the planet he saw four pricks of light that changed their position on the sky night after night along with Jupiter. It was like a slow, cosmic ballet of satellites orbiting the planet. These four pricks of light would come to be known as the Galilean moons of Jupiter.	Galileo's drawings of the Jovian satellites. Extrudes to the real view of Jupiter Take drawings on the following pages and show them so that it looks like the pricks of light are moving
	$\begin{array}{cccc} & & & & & & & & & & & & & & & & & $



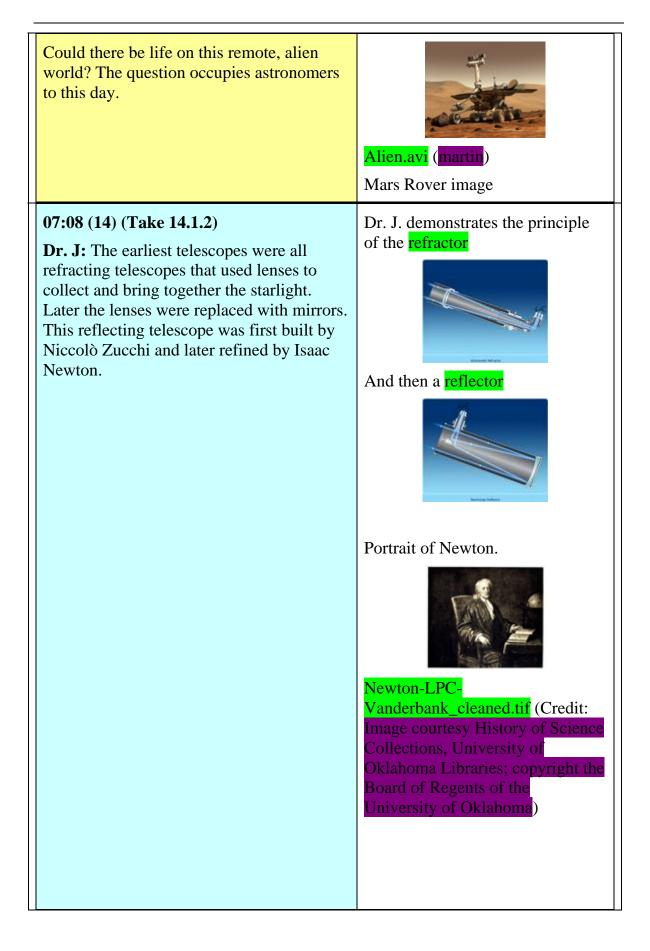


	sunspot_bigspotfd.tif http://sohowww.nascom.nasa.gov/ gallery/images/bigspotfd.html (Credit: SOHO (ESA & NASA))
And, of course, stars. Thousands of them, maybe even millions. Each too faint to be seen by the naked eye.	Galileo's drawings of the Pleiades. Extrudes to the real view of the Pleiades. Galileo-1610-016c- r_pleiades_clean.jpg
It was as if mankind had suddenly thrown off its blindfold. There was a whole	(David e 10K tiff) Zoom out from Davide's Pleiades, so that huge amounts of stars
Universe to discover out there.	become visible.
06:00 (13) Narrator : News about the telescope spread across Europe like wildfire.	Old map of 17 th -century Europe with arrows radiating away from Padua.
In Prague, at the court of Emperor Rudolph II, Johannes Kepler improved the design of	Zoom into Prague on map.

the instrument.	blaue_europe_2.tif Portrait of Kepler comes up Interventional of Kepler comes up Interventional of Kepler_1610_cleaned.t Interventional of Kepler_1610_cleaned.t
In Antwerp, Dutch cartographer Michael van Langren produced the first reliable maps of the Moon, showing what he believed to be continents and oceans.	Mark Antwerp. Van Langren's map of the moon comes up.Image: state of the moon comes up.Image: state of the moon particulation of the moon comes up.Image: state of the moon particulation of the moon particulation of the moon comes up.Image: state of the moon particulation of the moon particulation of the moon particulation of the moon comes up.Image: state of the moon particulation of the moon particulation of the moon particulation of the moon comes up.Image: state of the moon particulation of the moon particulation of the moon of the moon state of the moon state of the moon
And Johannes Hevelius, a wealthy brewer in Poland, built huge telescopes at his observatory in Danzig. This observatory was so large that it covered three rooftops!	06:20 – Hevelius-1647- 062_1920.TIF (OU)



	Huygens-SPC-001.tif
In 1655, Huygens discovered Titan, the largest moon of Saturn.	Huygens' drawing of Saturn and Titan comes up Huygens_Saturn_1.jpg
A few years later, his observations revealed Saturn's ring system – something Galileo	(http://www.phys.uu.nl/~huygens/ huygens_en.htm) Huygens' drawing of Saturn's ring system comes up.
had never understood.	Huygens_Phases_of_Saturn_1.tif
And last but not least, Huygens saw dark markings and bright polar caps on Mars.	Huygens' drawing(s) of Mars comes up
	06:48 – Huygens-Mars



Now in the late 18th century the largest mirrors in the world were cast by William Herschel, an organist turned astronomer, who worked with his sister Caroline.

In their house in Bath, in England, the Herschels poured red-hot molten metal into a mould and when the whole thing had cooled off, they would polish the surface so that it would reflect starlight.

During the course of his life, Herschel built more than 400 telescopes.

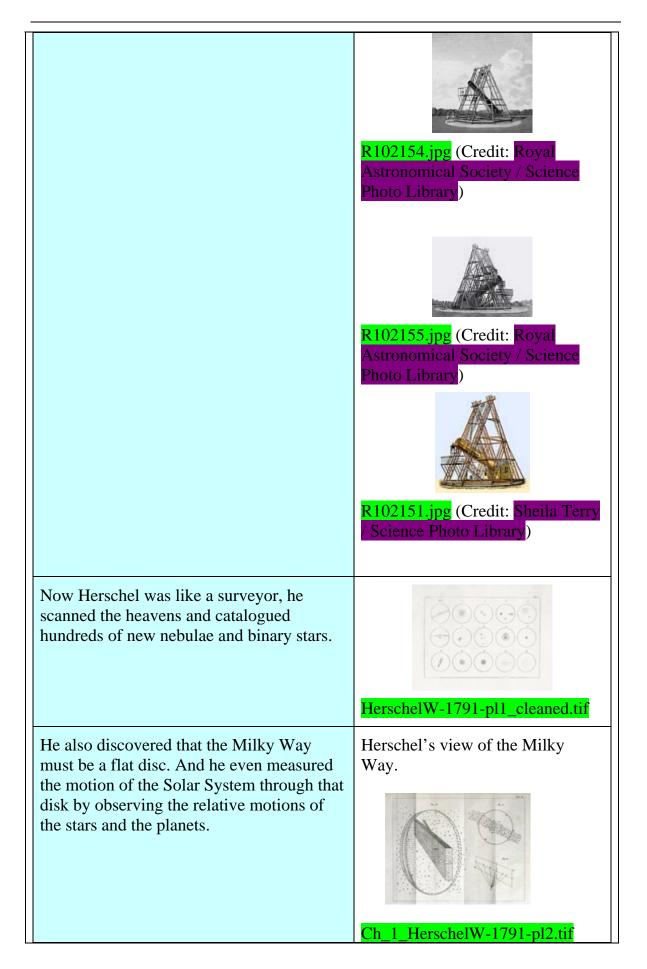
The largest of these was so huge

(Take 14.2.6)

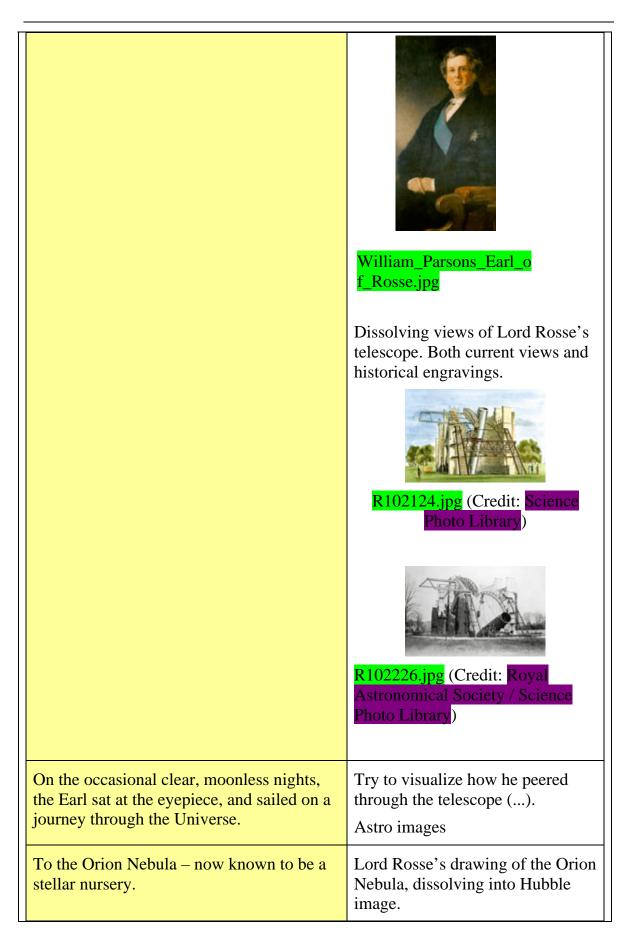
that he needed four servants to operate all the various ropes, wheels and pulleys that were required to track the motions of the stars across the night sky, which is of course caused by the Earth's rotation.

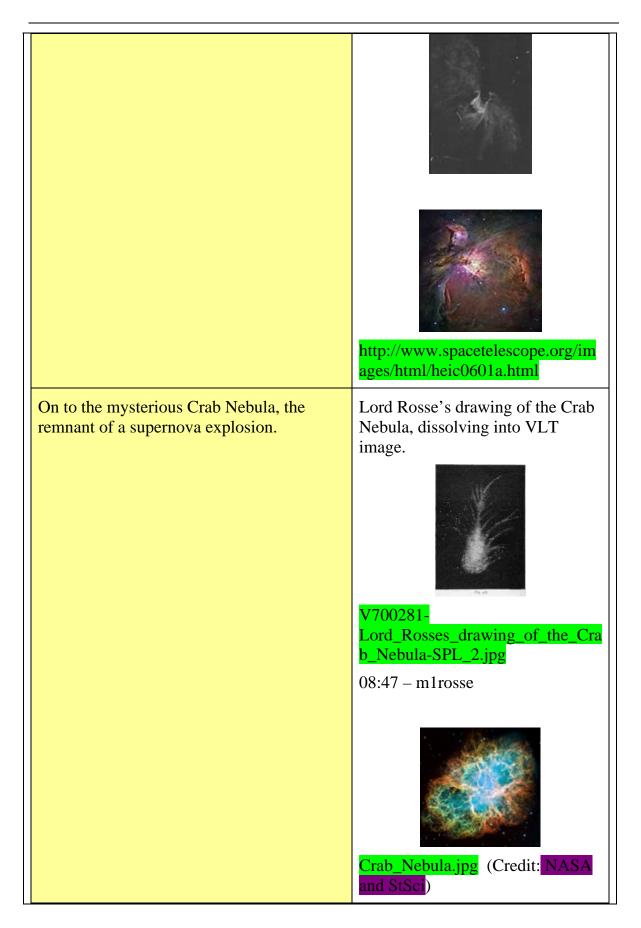
(SOUNDS OF WHEELS AND PULLEYS)





	Ch_1_HerschelW-1791-pl3.tif
And then on the 13th of March in 1781, he discovered a new planet – Uranus.	Voyager images of Uranus and its satellites.
It was over two hundred years until NASA's Voyager 2 spacecraft gave astronomers their first close-up look of this distant world.	Uranus4.jpg (Credit: Calvin Hamilton) Voyager_Uranus_computer_enhanced_GPN-2000-000440.jpg
08:24 (15)	
Narrator: In the lush and fertile countryside of central Ireland, William Parsons, the third Earl of Rosse, built the largest telescope of the 19th century.	Zoom-in on central Ireland.
With a metal mirror a whopping 1.8 metres across, the giant telescope became known as "The Leviathan of Parsonstown".	
	Portrait of Lord Rosse.

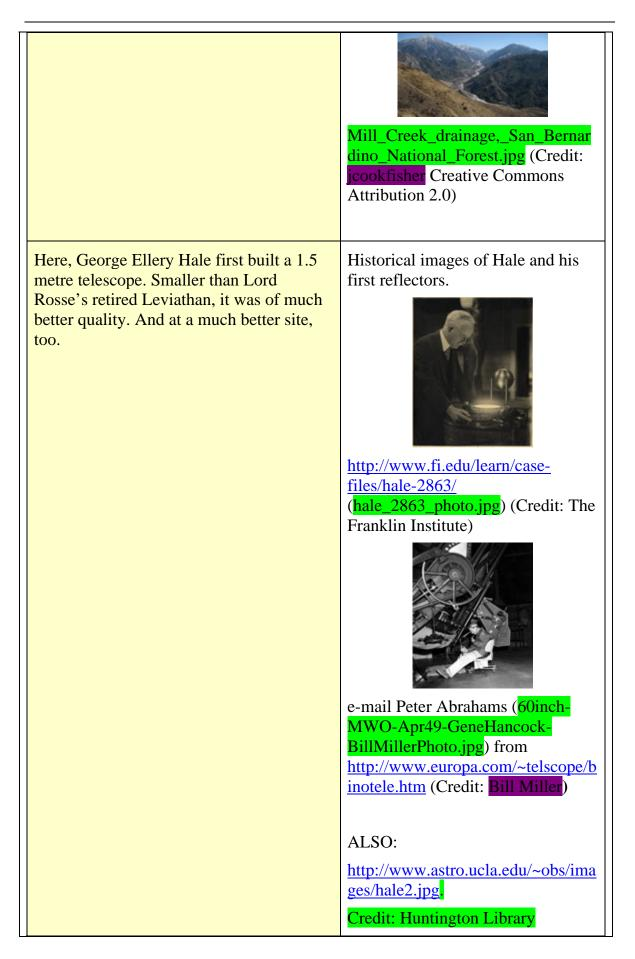




And the Whirlpool Nebula? Lord Rosse was the first to note its majestic spiral shape.	Lord Rosse's drawing of the Whirlpool Nebula, dissolving into Hubble image. Zoom in on M51 and pan along its spiral arms.
A galaxy like our own, with intricate clouds of dark dust and glowing gas, billions of individual stars, and who knows – maybe even planets like the Earth.	
	v700026_interted.tif
The telescope had become our vessel to explore the Universe. 09:20	Quick zoom out of M51; lots of other stars and galaxies come into view. If the stars and galaxies come into view. If the stars and galaxies come into view.
2. Bigger is better (06:30)	
0:00 (16) (Take 16.1.2)	Dr. J. outside, at night.
Dr. J: At night, your eyes adapt to the dark. Your pupils widen to let more light into your eyes. As a result, you can see dimmer objects, and fainter stars.	Pan to starry background, where more stars become visible.

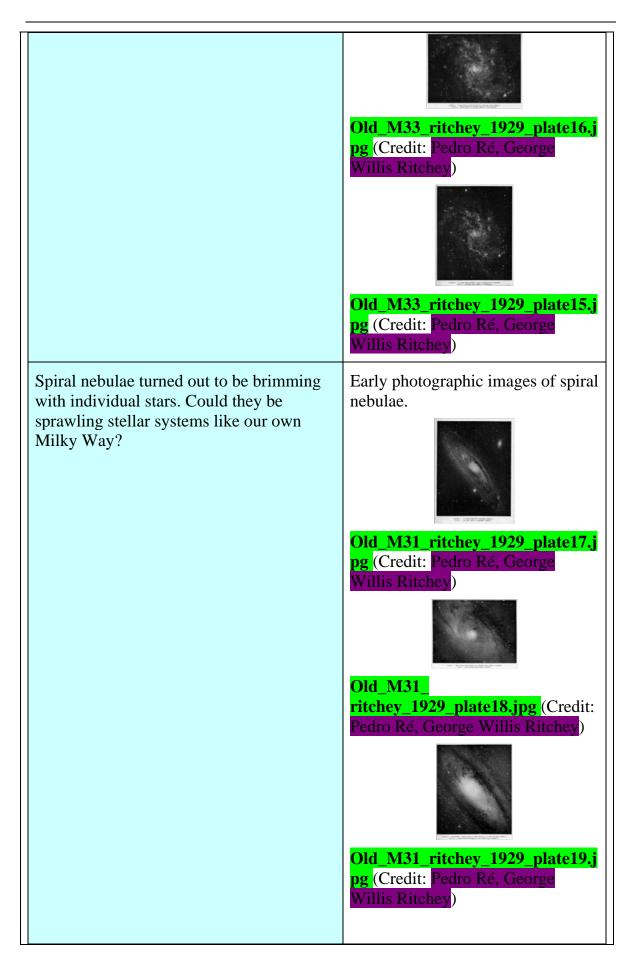
	1
Now imagine you had pupils one metre across. You'd look pretty strange but you'd also have supernatural eyesight! And that's what telescopes do for you.	Dr. J. walks out of view. Starry background becomes 'overexposed'
(Take 16.2.4) A telescope is like a funnel. Its main lens or mirror collects the starlight and brings it all together into your eye.	Dr. J. walks in. Background: Graphic of telescope principle. Real telescopes: Celestron refractor and reflector
The bigger the lens or the mirror of a telescope, the fainter the objects you can see. So size really is everything. But how big can you make a telescope?	
Well actually not too big if it's a refractor. The starlight has to pass through the main lens. And so you can only support it around its edge. Now if you make the lens too big it becomes too heavy, and it starts deforming under its own weight. That means that the image will be distorted.	
(Take 16.3.5) The largest refractor in history was completed in 1897, at Yerkes Observatory outside Chicago. Its main lens was just over one metre across. But its tube was an incredible 18 metres long.	 Full screen Image(s) of Yerkes Observatory and 40-inch refractor. 40_300_1.jpg (8-9 images credit: Richard Dreiser)
	http://www.astrosurf.com/re/ritchey 1929_plate01.jpg (Ch.2_3_Old_Yerkes_40.jpg)

	(Pedro Ré)
With the completion of the Yerkes telescope, the builders of refracting telescopes had pretty much reached their limit. You want bigger telescopes? Think mirrors.	More Yerkes images. Wore Yerkes images. Yerkes_40_inch_Refractor_Telesco pe-2005.jpg (Ch_1_Yerkes_40_inch_Refractor_ Telescope-2006.jpg) (Credit: Alain Riazuelo) [requested two more from daniel_salo@wired.com and rdd@yerkes.uchicago.edu]
In a reflecting telescope, the starlight bounces off a mirror instead of passing through a lens. That means that you can make the mirror a lot thinner than a lens, and you can support it from the back. The result is that you can build a lot larger mirrors than lenses.	Dr. J. has mirror in hand to show what he's talking about. Supported by background graphic.
1:18 (17) Narrator : Big mirrors came to southern California a century ago.	Full-screen Google Earth zoom-in on Southern California. MARTIN
Back then, Mount Wilson was a remote peak in the wilderness of the San Gabriel mountains. The sky was clear and the nights were dark.	Old photographs of snow-capped mountains. SnowInPasadena05Jan05_large.jpg https://netfiles.uiuc.edu/walther/ww w/archive.html (credit: Dirk Bernhardt-Walther)



Hale talked local businessman John Hooker into financing a 2.5 metre instrument. Tonnes of glass and riveted steel were hauled up Mount Wilson.	Historical images of the construction of the Hooker telescope.
The Hooker telescope was completed in 1917. It would remain the largest telescope in the world for 30 years.	Images of the Hooker telescope, both old and current.
	ritchey_1929_plate31.tif (Credit: Pedro Ré, George Willis Ritchey) 24_60_100inch_mount_wilson_sm all.jpg (Credit: Pedro Ré, George

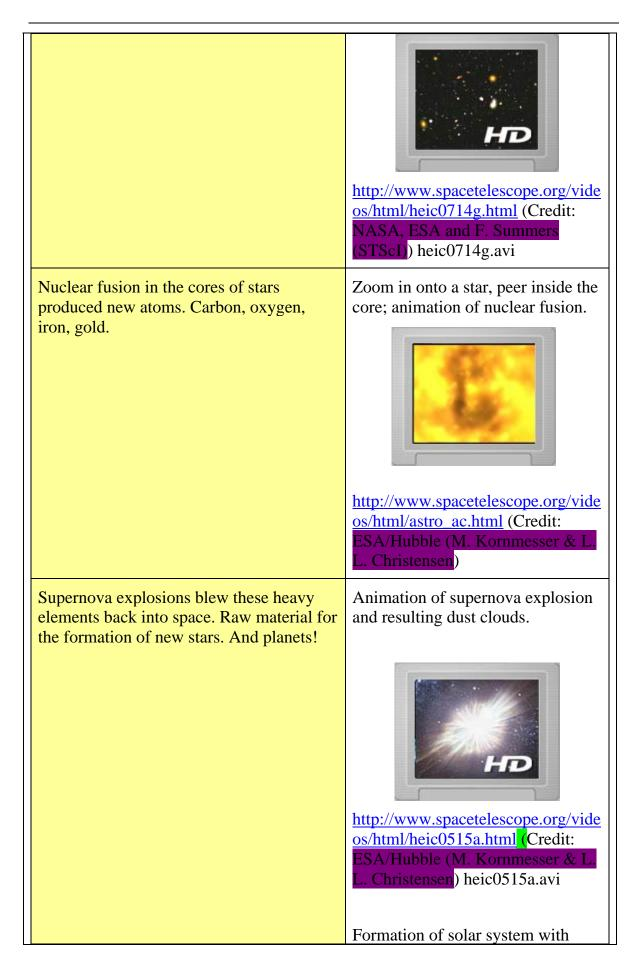
-		Willis Ritchey)
	A big piece of cosmic artillery, ready to attack the Universe.	R110328.jpg (Credit: HALE OBSERVATORIES / SCIENCE PHOTO LIBRARY)
	2:14 (18) (Take 18.1.4)	Dr. J. in Virtual Studio
	Dr J: And attack it did.	In a telescope dome?
	Along with the incredible size of the new telescope came transformations in the way the image was viewed. Astronomers no longer peered through the eyepiece of the new giant. But instead collected the light on photographic plates for hours on end.	whipple_moon.jpg (Credit: Pedro
		Ré and Whipple)
	Never before had anyone peered so far into the cosmos.	(LIKE OLD SLIDES ON THE DOME) (SLIDE PROJECTOR CLICKING 6 TIMES)
		Early photographic image(s) of the sky.
		Old_NGC4565_ritchey_1929_pla te13.jpg (Credit: Pedro Ré, George Willis Ritchey)
		Old_M81_ritchey_plate14.jpg (Credit: Pedro Ré, George Willis Ritchey)



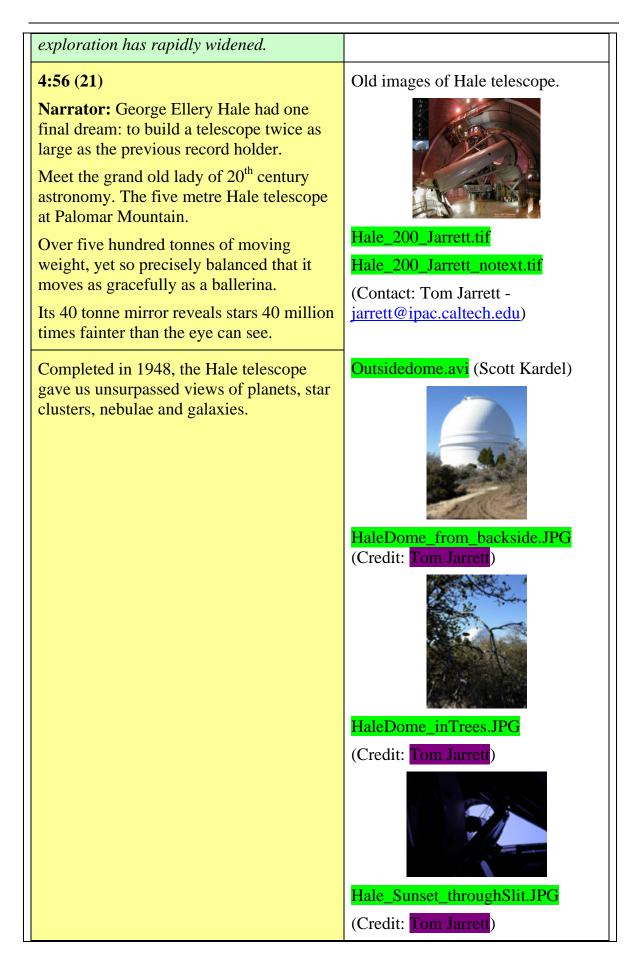
In the Andromeda Nebula, Edwin Hubble discovered a particular type of star that changes its brightness with clocklike precision. From his observations Hubble was able to deduce the distance to Andromeda: almost a million light-years.	Portrait of Hubble. Fortrait of Hubble. For the second s
(Take 18.2.1) Spiral nebulae, like Andromeda, were clearly individual galaxies in their own right.	More photos of galaxies. http://www.spacetelescope.org/ima ges/html/heic0401e.html (Ground_based_heic0401e.tif) (Credit: ESA/INT/DSS2)
But that wasn't the only incredible thing. Most of these galaxies were found to be moving away from the Milky Way. At Mount Wilson, Hubble discovered that the nearby galaxies were receding at small velocities, whereas the distant galaxies	Hubble with Hooker telescope.


were moving away at a much faster pace.	H408137.jpg (Credit: HALE OBSERVATORIES / SCIENCE PHOTO LIBRARY) Original version of Hubble diagram. http://spiff.rit.edu/classes/phys301/l ectures/expand/hubble_fig1_full.gi f from http://spiff.rit.edu/classes/phys301/l ectures/expand/expand.html (Creative Commons License Michael Richmond)
The conclusion? The Universe was expanding.	More detailed graphic of receding galaxies / expanding Universe.
The Hooker telescope had given scientists the most profound astronomical discovery of the 20th century.	(Credit: NASA) Zoom / pan of image of Hooker telescope. R110264.jpg (Credit: DAN SCHECHTER / SCIENCE PHOTO LIBRARY)
3:27 (19) Narrator : Thanks to the telescope, we have traced the history of the Universe.	Google Earth zoom-out from Southern California into space. MARTIN


A little less than 14 billion years ago, the Universe was born in a huge explosion of time and space, matter and energy, called the Big Bang.	Animation of big bang. Animation of big bang. Animations (characterized animations) (characterized animation) (characterized animation) (credit: NASA) Frank Summers animation of galaxies forming and clustering
Tiny quantum ripples grew into dense patches in the primordial brew. From these, galaxies condensed.	Supercomputer simulation of formation of large-scale structure and galaxies: Life and galaxies: http://svs.gsfc.nasa.gov/vis/a01000 0/a010100/a010118/index.html animations\ch2\010118 (Credit: NASA/NCSA University) of Illinois) Life and the state of the state o
A stunning variety of sizes and shapes.	Voyage through zoo of galaxies.



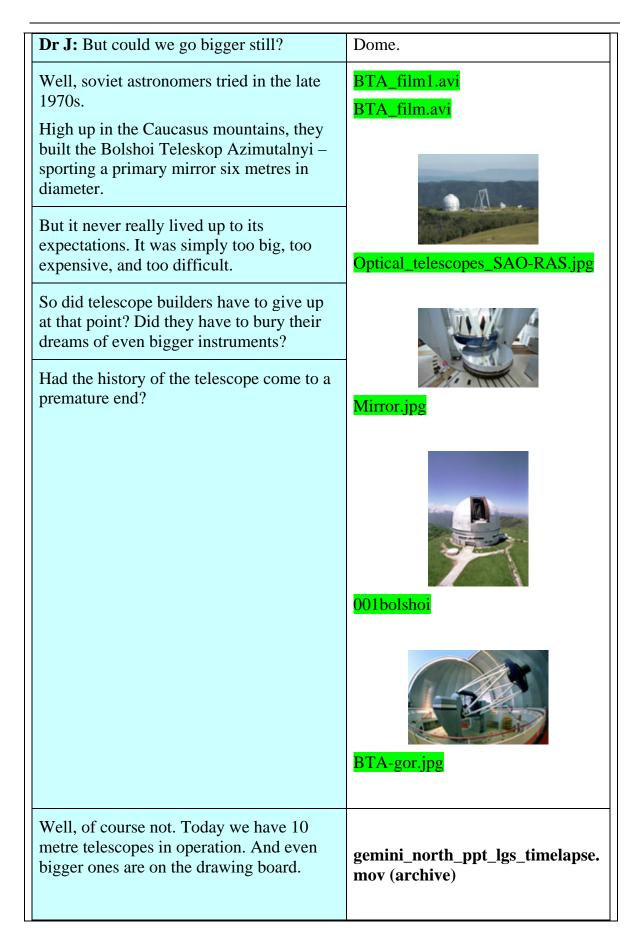
	planets.
Someday, somewhere, somehow, simple organic molecules evolved into living organisms. Life is one miracle in an ever-evolving Universe. We are stardust. It's a grand vision and a sweeping story. Brought to us through telescopic observations. Imagine: without the telescope we would know about just six planets, one moon, and a few thousand stars. Astronomy would still be in its infancy. (13:50)	http://www.spacetelescope.org/vide os/html/heic0712i.html (Credit: ESA/Hubble (M. Kornmesser & L. L. Christensen) heic0712i.avi +astro ao http://www.nasa.gov/multimedia/i magegallery/image_feature_398.ht ml Change into beautiful, impressive rotating night sky. TWAN or Cuillandre or Proschold
4:32 (20) [Male voice:] [E2] Like buried treasures, the outposts of the Universe have beckoned to the adventurous from immemorial times. Princes and potentates, political or industrial, equally with men of science, have felt the lure of the uncharted seas of space, and through their provision of instrumental means the sphere of	More impressive night sky footage, ending in twilight and daybreak. TWAN or Cuillandre or Proschold MISSING POEM. George Ellery Hale MUSICAL INTERLUDE (0:30)





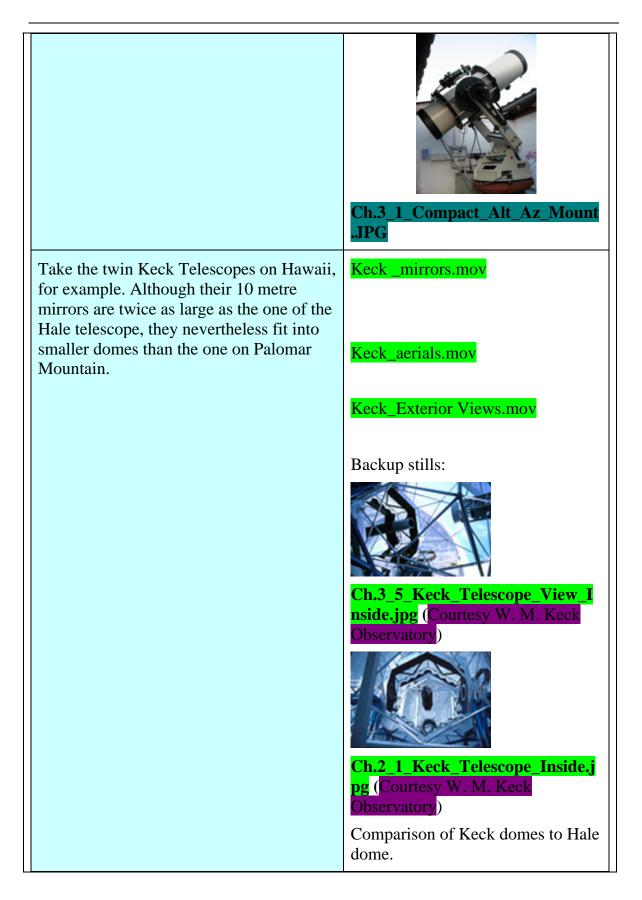


	jarrett_jupiter-invertbig.jpg jarrett_jupiter-color.jpg jup_JHK.jpg jup_H.jpg jup_K.jpg jup_J.jpg
The stunning Flame Nebula.	ngc2024 Flame Nebula.jpg (Scott Kardel)
Faint wisps of gas in the Orion Nebula.	Hale telescope image of the Orion Nebula (slow, panning zoom-out).
	M26mosaic6.tiff (Scott Kardel)
5:49 (22) (Take 22.1.5)	Dr. J. in Virtual Studio. Telescope



What was the solution? New technologies. (6:30)	silver_reflections_gemini_south.ti f http://www.gemini.edu/index.php? q=node/16 observing_floor_hdtv.mov
 3. Technology to the rescue (06:30) 0:00 (23) (Take 23.1.2) Dr. J: Just as modern cars don't look like a Model T Ford anymore, so are present day telescopes radically different from their classic predecessors, like the five metre Hale telescope. For one thing, their mounts are much smaller. 	Dr. J. in front of MR image wall. Background: black/white footage of 1920's cars in New York. NYC Beach Resort street scene 2_xx.jpg http://www.tpcug.org/newsletter/nl 2004/march2004/epson_scanner.ht m [e-mailed lamartin@tampabay.rr.com 05/08/08] Image of 5-meter Hale telescope.

	Hale_IMG_0657.JPG (Scott Kardel)
The old-style mount is an equatorial one where one of the axis is always mounted parallel to the Earth's rotation axis. In order to keep track of the sky's motion, the telescope simply has to rotate around this axis at the same speed with which the Earth rotates.	Graphic animation to show the principle of an equatorial mount. MountEq-telescope2.mp4
Easy, but space-hungry.	Examples of big, equatorially- mounted telescopes.
The modern day altitude azimuth mounts are much more compact. With a mount like that, the telescope is pointed much like a cannon. One simply chooses the bearing, chooses the altitude, and off you go.	Graphic animation of an alt-az mount. MountAz-telescope.mp4
The problem is to keep track of the sky's motion. The telescope pretty much has to rotate around both axis, and at varying speeds. Essentially this only became possible once telescopes were computer controlled.	
(Take 23.2.2) A smaller mount is cheaper to build. Moreover, it fits into a smaller dome which reduces the cost even further and it improves the image quality.	Photos of compact alt-az mounts. (FULL SCREEN)

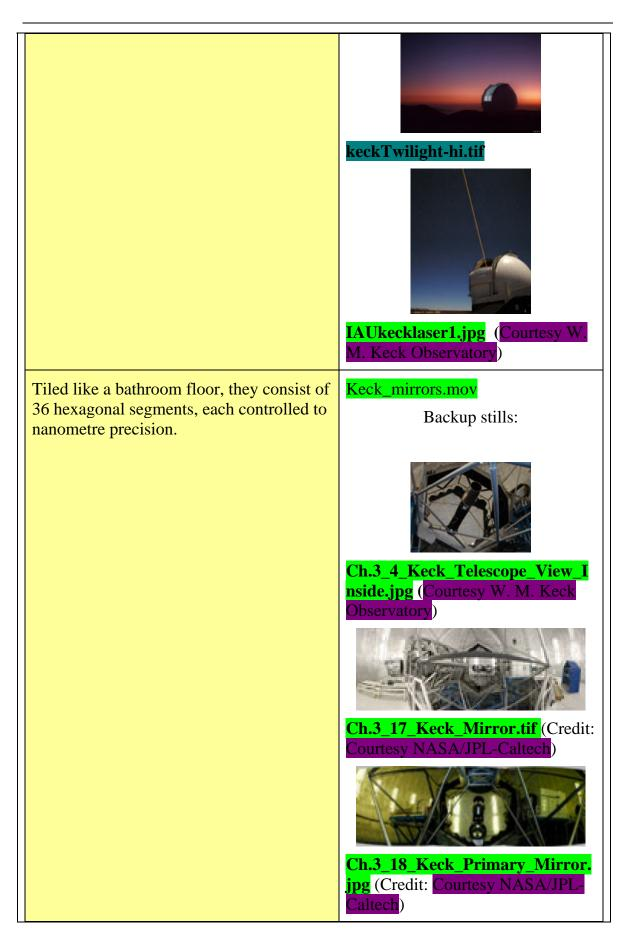


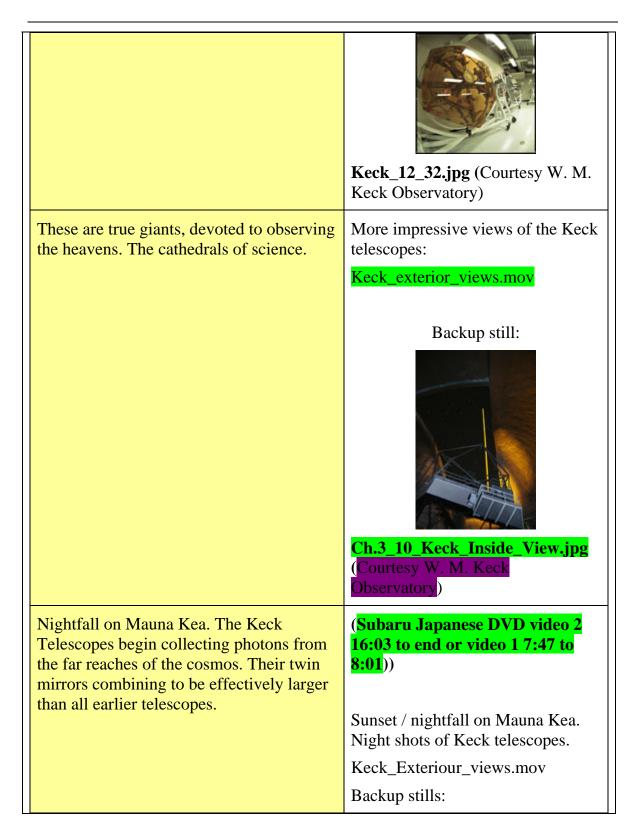
	Ch.3_3_Keck_Telescope_Two_E omes.jpg (Credit:)
	CF015301-2.tif
1:05 (24) Narrator : Telescope mirrors have evolved too. They used to be thick and heavy. Now	Gemini mirror. (Dr. J. no longer in view) MirrorCoatHDSelfCont.mov
they're thin and lightweight. Mirror shells that can be many metres wide are cast in giant, rotating ovens. And they are still less than 20 centimetres thick.	Footage of Arizona Mirror Lab. http://thanks.arizona.edu/telescope
	Look on the IAU400YrsClpLstDVD (MAKE SURE THAT YOU FOLLOW THE EDITING GUIDE PROVIDED ON THE OTHER DVD)
	LSST oven spinning 02.avi S08Mar24'20080329 12.31.33.avi
	(from computer room)
	LSST install cores 24.avi (pan of oven without glass)
	LSST glass load 04.avi (loading glass in the oven)
	LSST glass load 02.avi (loading glass – almost empty)
	(Credit: Large Binocular Telescop Observatory (Ray Bertram), the University of Arizona's Steward Observatory Mirror Laboratory)
	DVD from

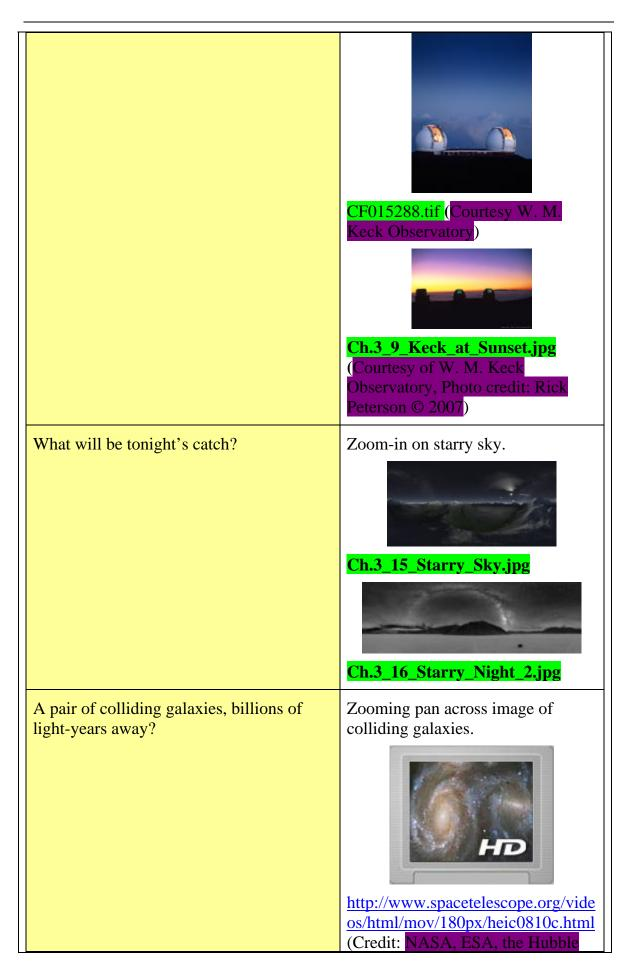
	rbertram@email.arizona.edu
An intricate support structure prevents the thin mirror from cracking under its own weight.	rbertram@email.arizona.edu Footage/images of mirror cell structure. http://www.spaceref.com/news/vie wpr.html?pid=18145 (Gmt1443.jpg) http://www.gmto.org/newsitems/ne ws_item.2005-05-19.6941718209 (DSC00315.jpg) http://www.gmto.org/newsitems/ne ws_item.2005-04-14.6941718209 (DSC00169.jpg) http://mirrorlab.as.arizona.edu/TEC H.php?navi=cast (030123.17r.jpg)
	http://mirrorlab.as.arizona.edu/TEC H.php?navi=gload
Computer controlled pistons and actuators	Close-ups of actuators.
also help to keep the mirror in perfect	(Japanese Subaru DVD video 1

shape.	on disk (3:34 to 4:06))
1:32 (25) (Take 25.1.5) Dr. J: This system is called active optics. The idea is to compensate and to correct any deformations of the main mirror caused by gravity, the wind, or temperature changes.	If available: graphics animation showing active optics at work. More of the Subaru video active optics (Japanese Subaru DVD video 1 03:34-04:06
Now, a thin mirror also weighs much less.	<u>s/Paranal/vid-07gb-99.mpg.html</u> (VERY LOW RES) Drawing of telescope with thick
That means that its whole supporting structure, including the mount, can also be a lot trimmer and lighter. And cheaper!	mirror (and heavy structure) and of telescope with thin mirror (with light-weight structure). MARTIN
Now here's the 3.6 metre New Technology Telescope, built by European astronomers in the late 1980s. It served as a testbed for many of the new technologies in telescope building. And even its enclosure has nothing in common with traditional telescope domes.	Footage of NTT, interior views. Footage of NTT enclosure. (requested from Herbert – ask Lars) <u>http://www.eso.org/gallery/v/Video</u> <u>s/ESO_ENGL.flv.html</u> (5.54)
The New Technology Telescope was a great success.	More NTT footage, and/or NTT science results.
It was time to break the six metre barrier.	
2:13 (26) Narrator : Mauna Kea Observatory sits on the highest point in the Pacific, 4200 metres above sea level.	Mauna Kea footage. Maunakea_moonrise_720p_Cuillan 2.avi (Credit: Canada-France- Hawaii Telescope / Coelum)
	mouna_kea_zoom.avi (archives) OR MAYBE JUST SHOW IT SITTING ABOVE THE CLOUDS – GOOD PAN (Subaru Japanese DVD video 1 0:52 to 1:16 OR video 2 0:00 to 0:22)
On the beaches of Hawaii, tourists enjoy	Hawaiian beach scene: easy-going,










	Heritage Team (STScI/AURA)- ESA/Hubble Collaboration and A. Evans (University of Virginia, Charlottesville/NRAO/Stony Brook University), K. Noll (STScI), and J. Westphal (Caltech)
A dying star, gasping its last breath into a planetary nebula?	Zooming pan on planetary nebula.
	http://www.spacetelescope.org/vide os/html/images_a.html (Credit: ESA/Hubble (M. Kornmesser & L. L. Christensen)
Or maybe an extrasolar planet that might harbour life?	Zooming pan on artistic rendering of extrasolar planet.
	http://www.spacetelescope.org/vide os/html/mov/180px/astro_am.html (Credit: ESA/Hubble (M. Kornmesser & L. L. Christensen))
	http://www.spacetelescope.org/vide os/html/heic0807d.html (Credit: ESA/Hubble (M. Kornmesser & L.

	L. Christensen)) heic0807d.avi
On Cerro Paranal in the Chilean Atacama Desert — the driest place on Earth — we find by far the biggest astronomy machine ever built: the European Very Large Telescope.	Zoom from space down to Paranal:
	http://www.spacetelescope.org/vide os/html/hubblecast06b.html (Credit: ESA/Hubble (M. Kornmesser & L. L. Christensen), ESO) hubblecast06b.avi
	SPEED CHANGE
	MUSICAL INTERLUDE
	<mark>080727-P12-Paranal-from_Vista-</mark> 20d-14mm (Credit: <mark>Stephane</mark> Guisard)
	Zodet movies VLT1_HD_720p50.mov (Very Large Telescope General Views) VLT2_HD_720p50.mov (VLT Unit
	Telescope) VLT3_HD_720p50.mov (VLT
	Instruments) VLT4_HD_720p50.mov (Laser Guide Star Facility)
	VLT7_HD_720p50.mov (VISTA Telescope)
	VLT9_HD_720p50.mov (desert impressions)
	VLT10_HD_720p50.mov (observations)

	VLT footage. Timelapse. From Gonzalo. VLTnight_hires.mov Copyright ©ESO. Credits: Author: Gonzalo Argandoña; Photography: Alejandro Carrasco;
The VLT is really four telescopes in one. Each sporting an 8.2 metre mirror.	
	http://www.spacetelescope.org/vide os/html/hubblecast06b.html (Credit: ESA/Hubble (M. Kornmesser & L. L. Christensen), ESO)
Antu. Kueyen. Melipal. Yepun. Native Mapuche names for the Sun, the Moon, the Southern Cross and Venus.	Pan across the four UT's. Names in view.
	<u>os/html/hubblecast06c.html</u> (Credit: ESA/Hubble (M. Kornmesser & L. L. Christensen), ESO) hubblecast06c.avi
The huge mirrors were cast in Germany, polished in France, shipped to Chile, and then slowly transported across the desert.	Close ups of VLT mirror production and transportation. <u>http://www.eso.org/public/outreach/</u> press-rel/pr-1997/phot-35-97.html





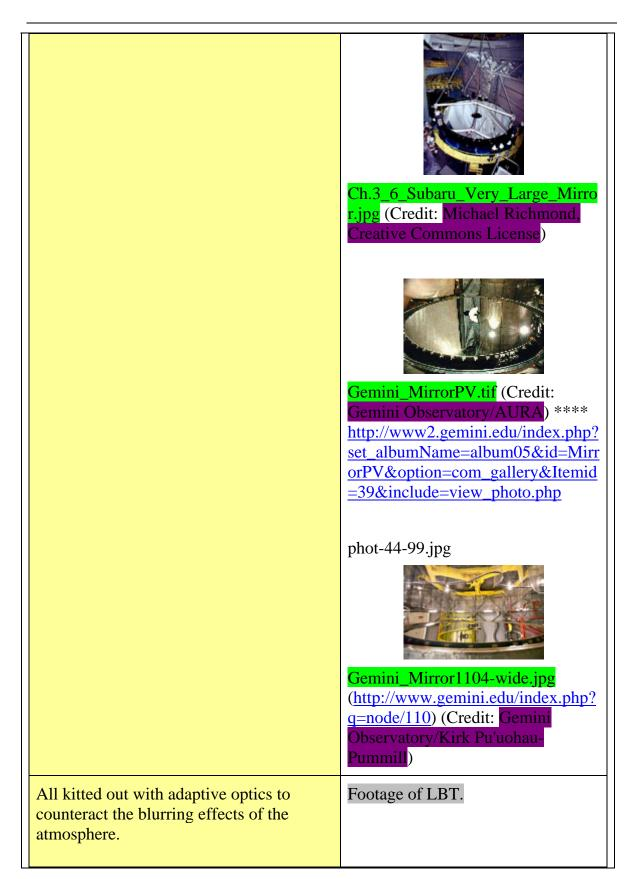
VLT_Kueyun_phot-15ac-00.jpg (Credit: ESO)
VLT enclosures open. Sunset / nightfall at VLT platform.
MUSICAL BREAK
SGU-Paranal-Voie-lactee-V4- 720x576-mus-ok-en.avi
SGU-Paranal-Sagittaire-AT1-V8- 480x720-mus_sgu-ok-en.avi
SGU-Paranal-Magellan-UT4-V5- 720x480-mus-en.avi
SGU- Paranal_3_rotating_galaxies_960x7 20.wmv
Dr. L in front of MD image well
Dr. J. in front of MR image wall. Footage of Yepun AO laser.

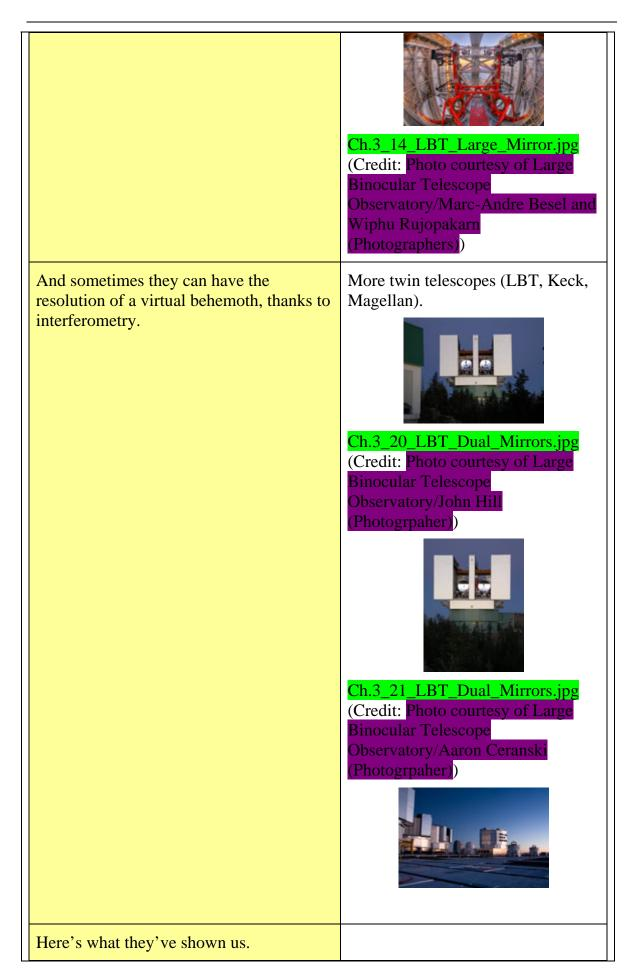
	SGU- Paranal_and_The_Laser_Guide_St ar_1200x800.wmv (waiting for high resolution – guisard (ask Lars))
Wavefront sensors measure how the star's image is distorted by the atmospheric turbulence.	Gemini animation of AO. Luis' animation of AO end of GeminiNorthAnim.mov
	http://www.gemini.edu/files/docma n/press_releases/pr2003- 2/aoanim.mov (from http://www.gemini.edu/index.php? g=node/72)
Then, fast computers tell a flexible mirror how it has to deform itself in order to correct the distortion. In effect untwinkling the stars.	
This is called adaptive optics and it's <i>the</i> big magic trick of present day astronomy. Without it, our view of the Universe would look blurred by the atmosphere. But with it, our images are razor-sharp.	Gemini animation of AO. X-fade from non-AO image to AO-image, to show the effect. GeminiNorthAnim.mov \http://www.cfht.hawaii.edu/Instru ments/Imaging/AOB/Images/gc_re d.gif


	gemini_ao_bullets_orion_north_l gs.jpg
(Take 27.3.5) (NO 27.2.x) The other piece of optical wizardry is known as interferometry. The idea is to take the light from two separate telescopes and to bring it together in a single point, while preserving the relative shifts between the lightwaves. If it is done precisely enough the result is that the two telescopes act as if they were part of a single, colossal mirror as large as the distance between them.	VLT5_HD_720p50.mov(VLTDelay Lines and InterferometricLaboratory)Interferometry tunnels buriedbelow VLT platform.Animation to show principle ofinterferometry. http://planetquest.jpl.nasa.gov/tech nology/technology_index.cfmAnimations of installation ofadaptive optics in the HaleTelescopeAOSETUP.AVI
In effect, interferometry gives your telescope eagle-like vision. It allows smaller telescopes to reveal a level of detail that would otherwise only be visible with a much larger telescope.	Again: non-AO image compared to AO-image. ao_aooffon.jpg http://www.astro.caltech.edu/palom ar/AO/ (Scott Kardel)

	http://www.astro.ucla.edu/~ghezgro up/gc/pictures/aoMovie.shtml
The twin Keck Telescopes on Mauna Kea regularly team up as an interferometer.	Keck_instruments.mov Backup still: PAN ACROSS THIS IMAGE Example 2 Constraints of the state of t
In the case of the VLT, all four telescopes can work together. In addition, several smaller auxiliary telescopes can also join the ranks in order to sharpen up the view even more.	Footage of VLT, with auxiliary telescopes. What hasn't been used VLT1_HD_720p50.mov (Very Large Telescope General Views) VLT2_HD_720p50.mov (VLT Unit Telescope) VLT3_HD_720p50.mov (VLT Instruments)
5:37 (28) Narrator : Other big telescopes can be found all over the globe.	Google Earth globe on background, rotating in a way to show the locations of big telescopes. MARTIN
Subaru and Gemini North on Mauna Kea.	Footage of Mauna Kea. SUNSET AND NIGHT SHOTS – VIDEO TWO OF SUBARU (15:04 TO 15:50)
Gemini South and the Magellan Telescopes in Chile.	Footage of Cerro Pachon and Las Campanas. GNOutPAL.mov
	http://apod.nasa.gov/apod/ap06090 1.html

	Gemini_South_gs_cp_ext_tl_1ksq, mov(http://www2.gemini.edu/index.php ?set_albumName=Video&option=c om_gallery&Itemid=39&include=v iew_album.php)Gemini_South_GSNightTimeLapse .mov(http://www2.gemini.edu/index.php ?set_albumName=Video&option=c om_gallery&Itemid=39&include=v iew_album.php)
The Large Binocular Telescope in Arizona.	Footage of LBT. [requested footage from sally@firehousepictures.com] video_oct05_large.AV1 video_zoom.mp4 video_aluminize.mpeg video_newsrelease.mpg
They are constructed at the best available sites. High and dry, clear and dark.	Maunaloa_inversion_hdtv_25fps. avi
Their eyes are as large as swimming pools.	Footage of LBT.
	Generic images of large telescope mirrors.

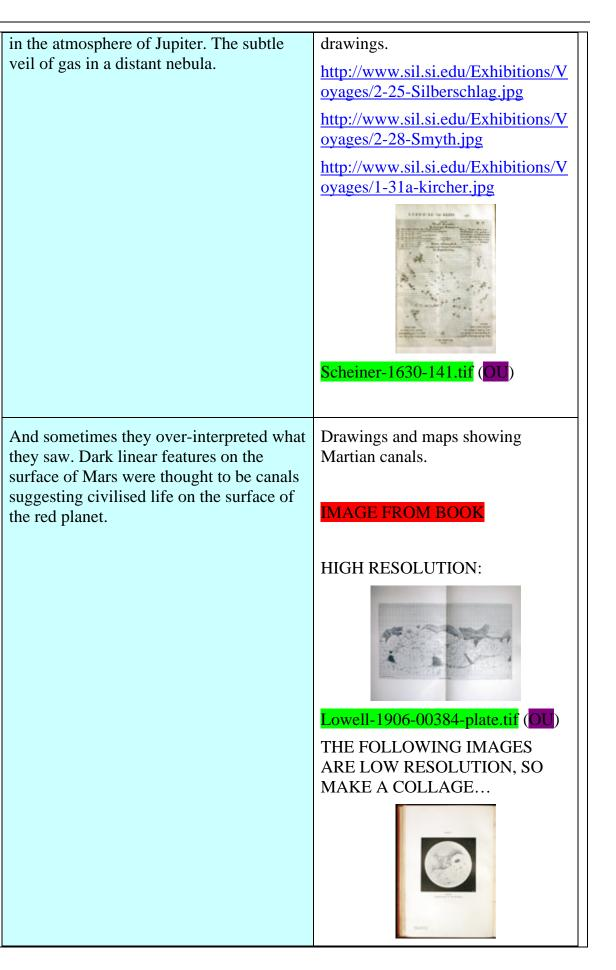


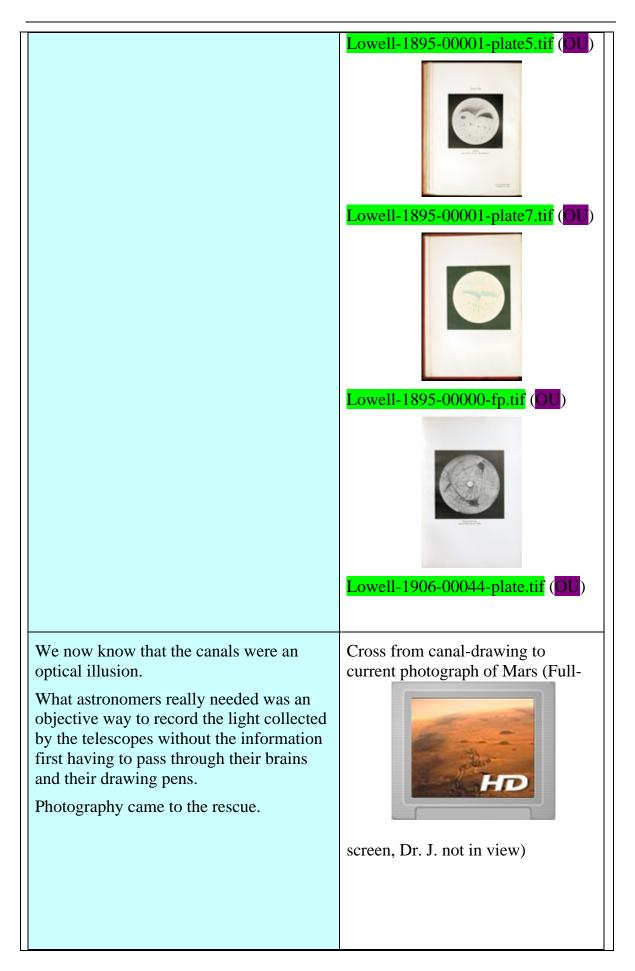




	keck_ao_5_125.jpg
The actual sizes – and squashed shapes – of some stars.	VLT 'images' of Regulus.
A cool planet orbiting a brown dwarf.	VLT image of 2M1207. <u>http://www.eso.org/public/outreach</u> <u>press-rel/pr-2004/pr-23-04.html</u> <u>http://www.eso.org/esopia/images/h</u> <u>tml/phot-19b-06.html</u>
And giant stars whirling around the core of our Milky Way Galaxy, governed by the gravity of a supermassive black hole.	AO-movie of stars in galactic center.
We've come quite a way since Galileo's day.	Back to naked eye night sky view, with horizon.
6:30 4. From silver to silicon (05:15)	TWAN
0:00 (29) (Take 29.1.4) Dr. J: 400 years ago, when Galileo Galilei wanted to show others what he saw through his telescope, he had to make drawings.	Dr. J. in virtual studio, holding and flipping through an old book which shows some of Galileo's drawings.
The pockmarked face of the Moon. The dance of the Jovian satellites. Sunspots. Or the stars in Orion.	Galileo's pencil sketches. (in the background. Large!) (whichever you haven't used in the first

	abaptar)
	chapter)
	03-48-1_cleaned.tif
	Ch_1_Galileo-1613-Pt2-90- detail.tif
	Ch_1_Galileo_Moon_5.tif
He took his drawings and published them	Images of Sidereus Nuncius.
in a small book, <i>The Starry Messenger</i> . That was the only way he could share his	SIDER VS
discoveries with others.	CALLED CALLERO
	MEDICIA STOTA A
	M T 40 4 Charles Balan
	Galileo-1610-001r.tif (OU)
	 Section 2014 A contract of the section 2014 A con
	 And an and a Martine Table and a market manufacture and a market market that a market mar Market market mark
	and the second sec
	Galileo-1610-016c-v.tif (OU)
	14.4 38 1 1 7 8 1
	Galileo-1610-pleiades.tif (OU)
	Engraving of actuar areas -t
For well over two centuries, astronomers also had to be artists. Peering through	Engraving of astronomer at eyepiece (and/or Christoph
their eyepieces, they made detailed	Scheiner with his sun projection
drawings of what they saw.	setup).
	atlas_fotografico_lua-3.tif (Pedro
	Ré and Lewis Morris Rutherfurd)
	http://www.astrosurf.com/re/atlas_f otografico_lua.pdf
The stark landscape of the Moon. A storm	Examples of astronomical



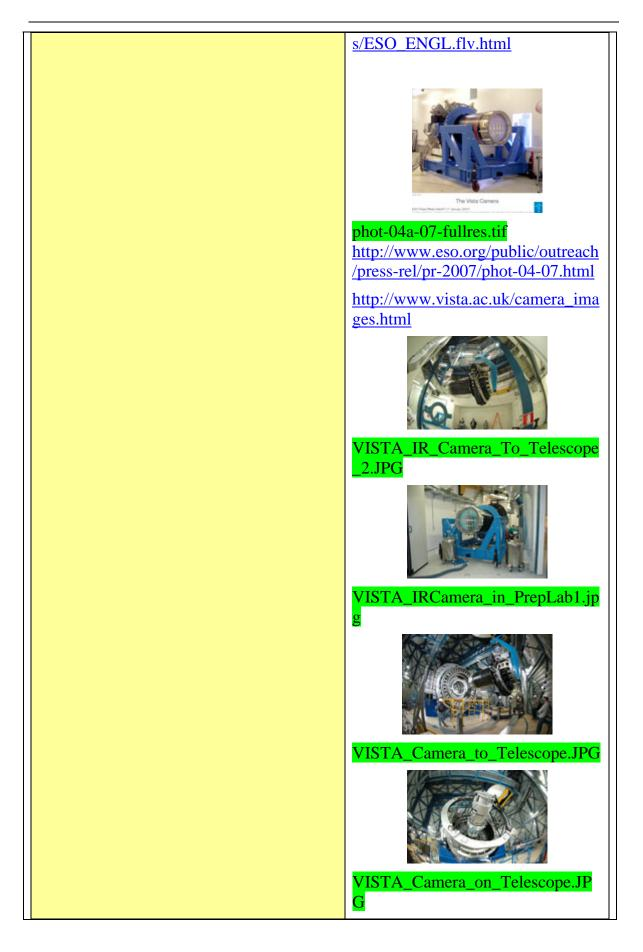


	http://www.spacetelescope.org/vide os/html/astro_q.html (Credit: ESA/Hubble (M. Kornmesser & L. L. Christensen)) http://www.spacetelescope.org/vide os/html/astro_z.html (Credit: ESA/Hubble (M. Kornmesser & L. L. Christensen))
(Take 29.2.1) The first daguerreotype of the Moon. It was made in 1840 by Henry Draper. Photography was less than 15 years old, but astronomers had already seized on its revolutionary possibilities.	Dr. J. in front of MR image wall. FULL SCREEN First daguerrotype of the moon. ch4_1whipple_history_astrophoto graphy_timeline-7.tif (low res, need rights) atlas_fotografico_lua-2.tif (Pedro Ré)
So how did photography work? Well the sensitive emulsion of a photographic plate contained small grains of silver halide. Expose them to light, and they turn dark. So the result was a negative image of the sky, with dark stars on a light background. But the real bonus was that a photographic plate can be exposed for hours on end.	Footage showing the workings of photographic emulsion (?). <u>http://www.astro.caltech.edu/palo</u> <u>mar/galaxies.html</u> (Scott Kardel) or ngc6946r.gif

When you take in the night sky with your own eyes, once they're dark adapted, you don't see more and more stars just by looking longer.	Image of starry sky, as seen with the naked eye. MARTIN
But with a photographic plate you can do just that. You can collect and add up the light over hours on end. So a longer exposure reveals more and more stars.	Same image as seen through a camera (camera viewer information visible). Starry sky gets brighter and brighter.
	FULL SCREEN
And more. And more. And then some.	MARTIN
(Take 29.3.3)	
In the 1950s, the Schmidt telescope at the Palomar Observatory was used to	48inch_schmidt_insidefull.mov
photograph the entire northern sky.	Alternatively:
	Images of Schmidt telescope in operation.
	http://www.astr.ua.edu/keel/telesc opes/palomar.html (Palomar_p200b.jpg)
	Towner Press Arter Tubers
	Old_Palomar_Drawing_1.jpg (Credit: Pedro Ré, Russell W. Porter)
	Old_Palomar_Drawing_2.jpg (Credit: Pedro Ré, Russell W.

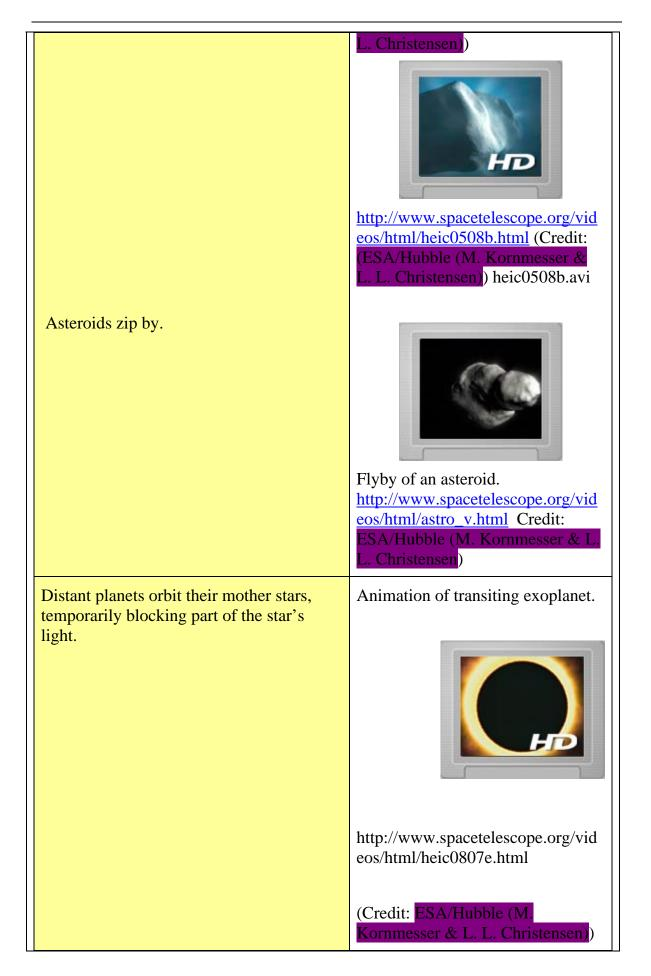
	Porter)
Almost 2000 photographic plates, each exposed for nearly an hour. A treasure trove of discovery.	Photographic plate from the book
Photography had turned observational astronomy into a true science. Objective, measurable, and reproducible. But silver was slow. You had to be patient.	More and more astrophotographs More and more astrophotographs plate01_keeler.jpg plate69_keeler.jpg (20 images)
2:14 (30) Narrator: The digital revolution changed all that.	High-tech footage of digital equipment and (for instance) Sloan Digital Sky Survey CCD camera.
Silicon replaced silver. Pixels replaced grains. Even in consumer cameras, we no longer use photographic film. Instead, images are recorded on a light-sensitive chip: a charge coupled device, or CCD for short.	http://www.spacetelescope.org/vid os/html/hubblecast10c.html (Credit: Credit: ESA/Hubble (M. Kornmesser & L. L. Christensen)) hubblecast10c.avi
Professional CCDs are extremely efficient. And to make them even more sensitive, they are cooled down to well below freezing, using liquid nitrogen.	ESO: Footage of astronomers pumping liquid nitrogen into a cryocamera.

	ccd.jpg http://astrwww.cwru.edu/news/Ne wCamera.shtml (Credit: Warner and Swasey Observatory, Case Western Reserve University) Herschel_Cryostat+IR-source.TIF (Credit: ESA) http://sci.esa.int/science- e/www/object/index.cfm?fobjectid =40183
Almost every photon is registered. As a result, exposure times can be much shorter.	Animation of the working of a CCD (?). http://www.spacetelescope.org/vide os/html/hubblecast10d.html (Credit: ESA/Hubble (M. Kornmesser & L. L. Christensen)) hubblecast10d.avi
What the Palomar Observatory Sky Survey achieved in an hour, a CCD can now do in a few short minutes. Using a smaller telescope.	Random astro-images
The silicon revolution is far from over. Astronomers have built huge CCD cameras with hundreds of millions of pixels. And there's more to come.	Views of big astronomical CCD cameras being developed / built / installed / used. <u>http://www.eso.org/instruments/om egacam/</u> <u>http://www.eso.org/gallery/v/Video</u>



	IMGP4957-2048x1536.JPG
3:07 (31) (Take 31.1.5) Dr. J: The big advantage of digital images is that they're, well, digital. They're all set and ready to be worked on with computers.	Image processing timelapse running in the background (cut out computer screen) Image processing timelapse Image processing timelapse running in the background (cut out computer screen) Image processing timelapse Image
Astronomers use specialised software to process their observations of the sky.	OR: Closeup of computer screen where Antennae Galaxies is being tweaked.
Stretching, or contrast enhancing, reveals the faintest features of nebulae or galaxies.	Antennae Galaxies being stretched
Colour coding enhances and brings out the structures that would otherwise be difficult to see.	
Moreover, by combining multiple images of the same object that were taken through different colour filters, one can produce spectacular composites that blur the boundary between science and art.	Antennae Galaxies being colourised
You too can benefit from digital astronomy. It has never been so easy to dig up and enjoy the amazing images of the cosmos.	

Pictures of the Universe are always just a mouse click away!	
4:01 (32) Narrator : Robotic telescopes, equipped with sensitive electronic detectors are keeping watch over the sky, right now.	Telescope in operation GEMINI? CFHT/Cuillandre?
The Sloan telescope in New Mexico has photographed and catalogued over a hundred million celestial objects, measured distances to a million galaxies, and discovered a hundred thousand new quasars.	Footage of the Sloan telescope.
But one survey is not enough. The Universe is an ever-changing place.	http://svs.gsfc.nasa.gov/vis/a01000 0/a010100/a010136/index.html (Credit: NASA/University of Chicago and Adler Planetarium and Astronomy Museum)
Icy comets come and go, leaving scattered debris in their wake.	Comet:
	http://www.spacetelescope.org/vid eos/html/heic0508a.html
	http://www.spacetelescope.org/vid eos/html/heic0310d.html (Credit: ESA/Hubble (M. Kornmesser & L.



Supernovas explode, while elsewhere new stars are born.	Animation of supernova explosion and of star formation.
	http://www.spacetelescope.org/vid eos/html/heic0712c.html (Credit: ESA/Hubble (M. Kornmesser & L. L. Christensen)
Pulsars flash, gamma-ray bursts detonate, black holes accrete.	Animation of pulars, exploding GRB, colliding galaxies.
	http://svs.gsfc.nasa.gov/vis/a01000 0/a010100/a010144/index.html animations\ch4\a010144 (Credit: NASA)
To keep track of these grand plays of Nature, astronomers want to carry out all- sky surveys every year. Or every month. Or twice a week. At least that's the ambitious goal of the Large Synoptic Survey Telescope. If completed in 2015, its three-gigapixel camera will open up a webcam window on the Universe. More than fulfilling astronomers' dreams, this reflecting	Back to night sky as seen from Earth. Animation of LSST. HD-LSST-lossless.mov (HUGE) HD-comp-H.264.mov LSST-50-H.264-high.mov credit: Todd Mason, Mason Productions / LSST Corporation
telescope will photograph almost the entire sky every three nights. (5:15)	LSST glass load 04.avi (see note from <u>rbertram@email.arizona.edu</u> – not all of this video can be used.)

	LSST install cores 11.avi (see not from <u>rbertram@email.arizona.edu</u> – not all of this video can be used.
5. Seeing the invisible (06:32)	D. J. 2000 (1.110)
0:00 (33) (Take 33.1.1) Dr. J: When you listen to your favourite piece of music, your ears pick up on a very wide range of frequencies, from the deepest rumblings of the bass to the very highest pitched vibrations.	Dr. J. in a concert hall? Music: Orchestra playing Beethoven's Ninth.
Now imagine your ears were only sensitive to a very limited range of frequencies. You'd miss out on most of the good stuff!	Same, but with adapted music score, with limited frequency range (but same overall volume!).
But that's essentially the situations that astronomers are in. Our eyes are only sensitive to a very narrow range of light frequencies: visible light. But we are completely blind to all other forms of electromagnetic radiation.	Graphic showing the electromagnetic spectrum (from Hidden Universe). OR
However, there are many objects in the Universe that do emit radiation at other parts of the electromagnetic spectrum.	ARED VISIBLE ULTRAVIO
	http://svs.gsfc.nasa.gov/vis/a02 0000/a010200/a010282/index.html (not downloaded)
For example, in the 1930s it was discovered by accident that there are radio waves coming from the depths of space. Some of these waves have the same frequency as your favourite radio station,	Old images of the first radio telescopes.

but they are weaker and of course there's nothing to listen to.



Dwingeloo_radio_telescope.JPG http://commons.wikimedia.org/wiki /Image:Dwingeloo_radio_telescope. JPG (1950s) (Credit: Bryan Tong Minh GNU Free Documentation License, Version 1.2 or later)



Grote_Antenna_Wheaton.gif http://en.wikipedia.org/wiki/Image: Grote_Antenna_Wheaton.gif (Public Domain)

Maybe Dr. J. tuning transistor radio, and hearing the faint hiss and crackle of radio noise?

Footage of Green Bank Telescope or Effelsberg Telescope.

DVD from Robert Wagner

[footage of Green Bank requested info@nrao.edu]

NRAO DVD With GBT, ALMA and VLA

But because radio waves are so much longer than visible lightwaves, the surface of a dish doesn't have to be nearly as smooth as the surface of a mirror. And that's the reason why it's so much easier to build a large radio telescope than it is to build a large optical telescope.

In order to "tune in" to the radio Universe, you need some sort of receiver: a radio

telescope. Now for all but the longest

wavelengths, a radio telescope is just a

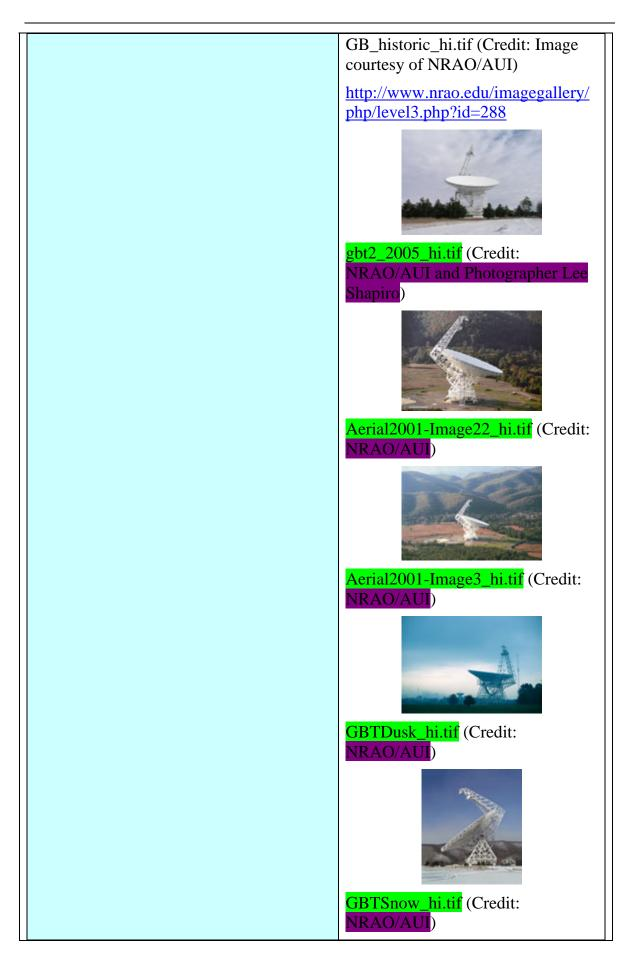
dish. Much like the main mirror of an

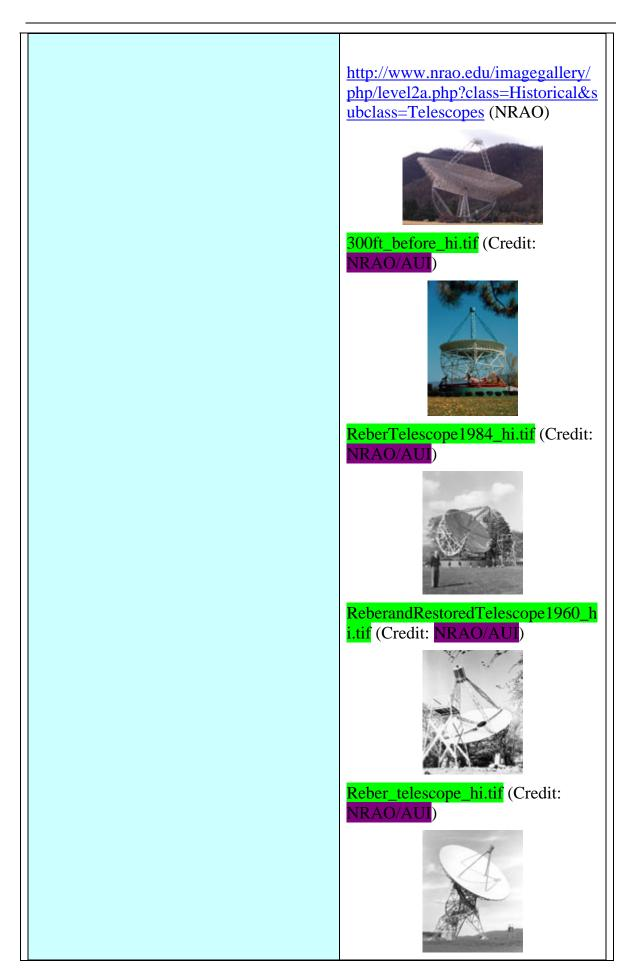
(Take 33.2.2)

optical telescope.

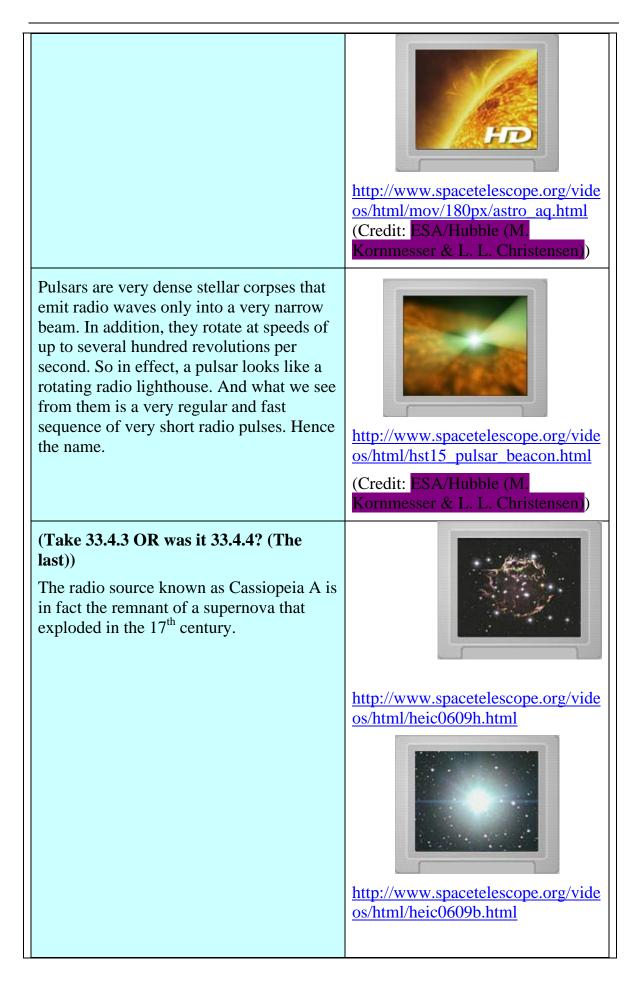
Extra stills:

http://www.mpifrbonn.mpg.de/public/vortraege_e.ht ml





	85foot_hi.tif (Credit: NRAO/AUI)
Also, at radio wavelengths, it is much easier to do interferometry. That is, to increase the level of detail that can be seen by combining the light from two separate telescopes, as if they were part of a single, giant dish.	Views of relatively small interferometers (Cambridge? Westerbork?) Westerbork-sunset.jpg http://commons.wikimedia.org/wiki /Image:Westerbork-sunset.jpg (Creative Commons Attribution ShareAlike 3.0 Unported License Roman Feiler)
(Take 33.3.1) The Very Large Array in New Mexico, for example, consists of 27 separate antennas, each measuring 25 metres across. Now each antenna can be moved around individually, and in its most extended configuration, the virtual dish mimicked by the array measures 36 kilometres across.	Footage of Very Large Array (full screen, Dr. J. not in view anymore). [VLA footage requested 25/06] And again 30.7 Dave Finley <dfinley@aoc.nrao.edu></dfinley@aoc.nrao.edu>
So what does the Universe look like in the radio? Well, for a start our Sun shines very brightly at radio wavelengths. So does the centre of our Milky Way Galaxy. But there's more.	Sweep across the sky (sun / Milky Way centre), with radio contours or color-coded radio map overlaid on optical image (?) OR



	FULL SCREEN
	Radio image of Cas A (and/or combination with optical image and Photoshop-effect of radio waves)
	cas_a_vla_lg.jpg (Credit: NRAO/AUI) http://www.nrao.edu/imagegallery/ php/level3.php?id=395
Centaurus A, Cygnus A and Virgo A are all giant galaxies that pour out huge amounts of radio waves. Each galaxy is powered by a massive black hole at its centre.	Views of Cen A (and maybe the others?), with radio wave effect. or overlaid with radio image.
(Take 33.5.3) Some of these radio galaxies and quasars are so powerful that their signals can still be detected from a distance of 10 billion light-years.	http://www.spacetelescope.org/vide os/html/hst15_light_speed.html
And then there's the faint, relatively short- wavelength radio hiss that fills the entire Universe. This is known as the cosmic microwave background, and it is the echo of the Big Bang. The very afterglow of the	Full-screen WMAP image, zooming in until you just see (and hear!) noise.

hot beginnings of the Universe.	J:\EyesSkies\animations\ch4\a0101 44
 2:22 (34) Narrator: Each and every part of the spectrum has its own story to tell. At millimetre and submillimetre wavelengths, astronomers study the formation of galaxies in the early Universe, and the origin of stars and planets in our own Milky Way. But most of this radiation is blocked by water vapour in our atmosphere. To observe it, you need to go high and dry. 	Animation of electromagnetic spectrum (from Hidden Universe), Show how certain wavelengths are blocked by the atmosphere. jcmt.jpg http://outreach.jach.hawaii.edu/pres sroom/2003_casa/jcmt.jpg (CREDIT: Nik Szymanek) jcmt1.jpg http://outreach.jach.hawaii.edu/pres sroom/2004_marsperoxide/index.ht ml (CREDIT: Nik Szymanek)
To Llano de Chajnantor, for example. At five kilometres above sea level, this surrealistic plateau in northern Chile is the construction site of ALMA: the Atacama Large Millimeter Array.	NRAO DVD With GBT, ALMA and VLA Alma.avi Footage of Chajnantor. http://www.eso.org/public/outreach /broadcast/compilations/alma/hd/A LMA2_PART1_HD_720p50.mov http://www.eso.org/public/outreach /broadcast/compilations/alma/hd/A LMA2_PART2_HD_720p50.mov http://www.eso.org/public/outreach /press-rel/pr-2007/vid-32- 07_broadcast.html CHAJNANTOR_HRES.mov (the desert)

		1
 When completed in 2014, AL the largest astronomical obserbuilt. 64 antennas each weighing 10 will work in unison. Giant trus spread them out over an area London to increase the detail or bring them close together the wider view. Each move will be millimetre precision. 	00 tonnes, locks will as large as of the image, o provide a	Footage of ALMA. http://www.eso.org/public/outreach /press-rel/pr-2007/vid-32- 07_broadcast.html ANIMATIONS_HRES.mov
3:20 (35) (Take 35.1.7) Dr. J: Many objects in the Unglow in the infrared. Discover William Herschel, infrared ra often also called "heat radiati it is emitted by all relatively v including humans.	red by diation is on" because	Dr. J. in virtual studio. Image of Herschel discovering infrared radiation. H408384.jpg (Credit: CCI Archives / Science Photo Library)
You may be more familiar wir radiation than you think. Beca Earth, this kind of radiation is night vision goggles and cam But to detect the faint infrared distant objects, astronomers in sensitive detectors, cooled do few degrees above absolute ze to suppress their own heat rad	ause on s used by eras. d glow from need very wn to just a ero, in order	Examples of night vision. Robert Hurt's images? Cryogenically cooled detector. http://solarsystem.nasa.gov/multim edia/gallery/ SIRTF_Infrared.jpg
(35.2.3 or was it 35.2.4? (the Today, most big optical telesc equipped with infrared camer allow you to see right through dust cloud, revealing the new inside, something that just can in the optical.	copes are also as. They a cosmic born stars	Views of big IR instruments on big ground based telescopes.
For example, take this optical famous stellar nursery in Orio how different it is when seen eyes of an infrared camera!	on. But look	M42 image; crossfade to infrared image (McCraughean). http://www.spacetelescope.org/ima

	ges/html/heic0601a.html
	http://www.spacetelescope.org/ima ges/html/opo9713c.html
Being able to see in the infrared is also very helpful when studying the most distant galaxies. The newborn stars in a young galaxy shine very brightly in the ultraviolet. But then this ultraviolet light has to travel for billions of years across the expanding Universe. The expansion stretches the lightwaves so that when they are received by us, they've been shifted all the way into the near-infrared.	Pan/zoom across infrared deep field.
4:30 (36) Narrator : This stylish instrument is the MAGIC telescope on La Palma. It searches the sky for cosmic gamma rays, the most energetic form of radiation in Nature.	 (Time lapse) Footage of MAGIC telescope on La Palma. rwagner@mppmu.mpg.de Getting MAGIC footage and animations from Peter Rixner and the project scientist.
Lucky for us, the lethal gamma rays are blocked by the Earth's atmosphere. But they do leave behind footprints for astronomers to study. After hitting the atmosphere, they produce cascades of energetic particles. These, in turn, cause a faint glow that MAGIC can see.	http://www.nasa.gov/mpg/108531 main_flashcam0001_NASA%20 WebV_1.mpg from http://tv.gsfc.nasa.gov/G05- 016_space.htm
	http://svs.gsfc.nasa.gov/vis/a01000 0/a010200/a010245/index.html animations\ch5\010245 (Credit: NASA/Goddard Space Flight Center Conceptual Image Lab)

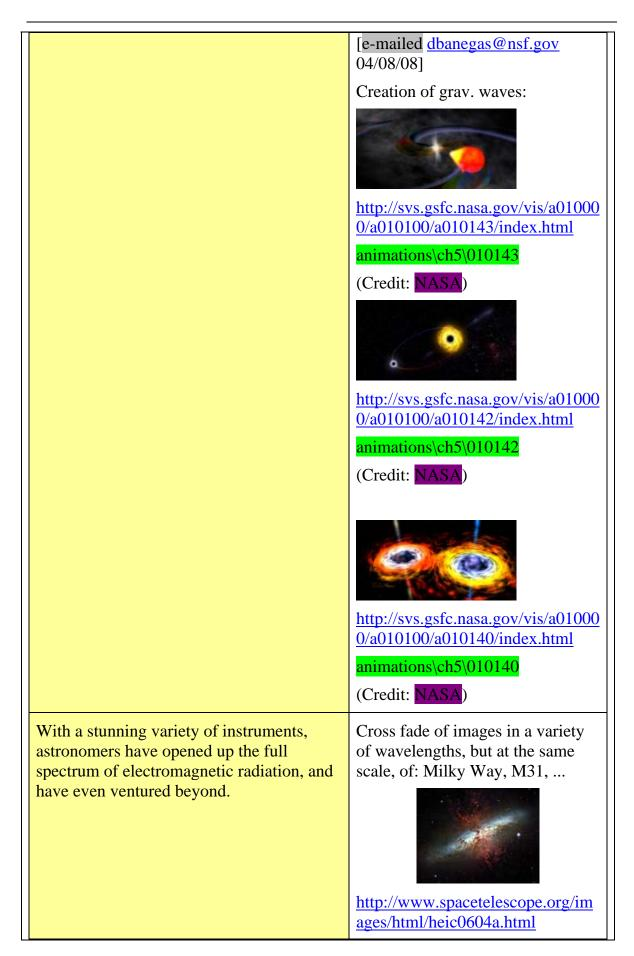
And here's the Pierre Auger Observatory in	proton_1EeV.mov http://astro.uchicago.edu/cosmus/p rojects/aires/ (Credit: to author, Creative Commons 2.5 Generic) gamma_60zen_5km_800x600.mp eg protonshoweroverchicago.mpeg gamma_60zen_5km_800x600_left .mpeg gamma_60zen_5km_800x600_rig ht.mpeg (give credit to us and to Sergio Sciutto for AIRES) Graphic showing cosmic gamma rays and production of Cerenkov radiation.
And here's the Pierre Auger Observatory in Argentina. It doesn't even look like a telescope. Pierre Auger consists of 1600 detectors, spread over 3000 square kilometres. They catch the particle fallout of cosmic rays from distant supernovas and black holes.	Footage of Pierre Auger Observatory. See DVD [REQUESTED FROM oficina@pierre] Pierre_Auger_Ingo_FD 01.tif (Ingo 04/07)
	Pierre_Auger_Ingo_FD 02.tif (Ingo 04/07)

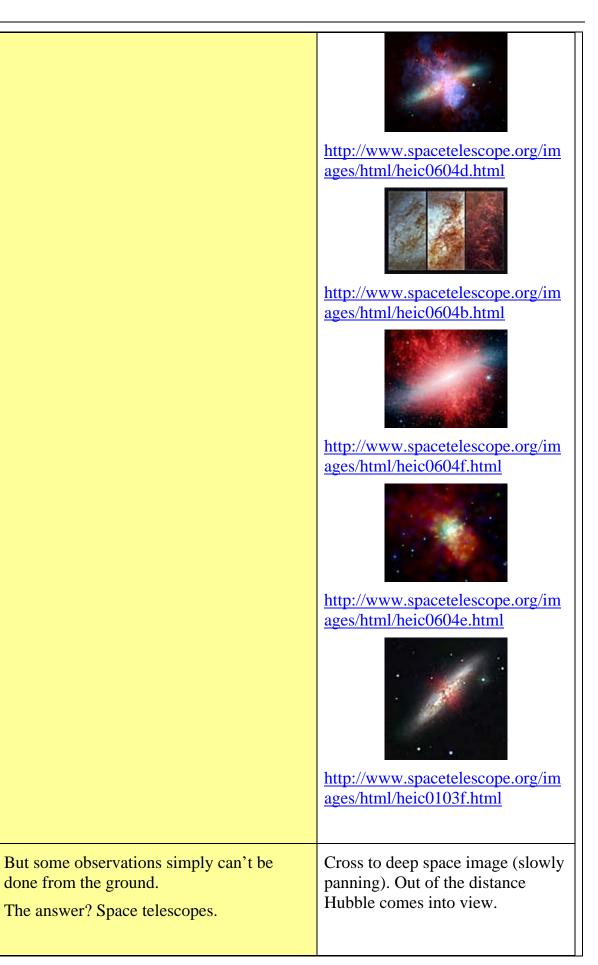




Neutrinos are elusive particles that are produced in the Sun and supernova explosions. They were even produced in the Big Bang itself. Unlike other elementary particles, neutrinos can pass through regular matter, travel near the speed of light and have no electric charge.	http://www.news.wisc.edu/newsph otos/images/IceCube_aerial_view05.jpg fromhttp://www.news.wisc.edu/newsphotos/icecube.htmlhttp://www.nsf.gov/news/news_im ages.jsp?cntn_id=106781&org=N SF
	http://www.delawareonline.com/bl ogs/uploaded_images/TwoTanks- 747438.jpg from http://www.delawareonline.com/bl ogs/antarctica.html [public_affairs@suketto.icrr.u- tokyo.ac.jp e-mailed
Although these particles may be difficult to study, they are plentiful. Each second more than 50 trillion electron neutrinos from the Sun pass through you.	05/08/08 and requested video footage and permission for images]
	http://www.spacetelescope.org/vid eos/html/mov/180px/astro_aq.html (Credit: ESA/Hubble (M. Kornmesser & L. L. Christensen)) astro_aq.avi Maybe
	http://svs.gsfc.nasa.gov/vis/a00000 0/a003400/a003428/index.html animations\ch5\003428 (Credit: NASA/Goddard Space Flight Center Scientific Visualization Studio)

	http://svs.gsfc.nasa.gov/vis/a00000 0/a003400/a003426/index.htmlanimations\ch5\003426(Credit: NASA/Goddard Space Flight Center Scientific Visualization Studio)orImage: Image:
Finally, astronomers and physicists have joined forces to build gravitational wave detectors. These "telescopes" do not observe radiation or catch particles. Instead, they measure tiny ripples in the very structure of space-time – a concept predicted by Albert Einstein's theory of relativity.	Stills of LIGO Animation of how they detect gravitational waves. [emailed jrweiner@caltech.edu] [e-mailed thomson@mit.edu 04/08/08 – responded and has nothing – ccd to Jill Perry]





(6	•	3	2)
	U	•	\mathcal{I}	<i>–</i> ,



http://www.spacetelescope.org/vid eos/html/heic0720b.html

6. Beyond Earth (06:39)

0:00 (37) (Take 37.1.5)

Dr. J: The Hubble Space Telescope.

It is by far the most famous telescope in history. And for good reason. Hubble has revolutionised so many fields in astronomy.

By modern standards, Hubble's mirror is actually quite small. It only measures about 2.4 metres across. But its location is literally out of this world. High above the blurring effects of the atmosphere, it has an exceptionally sharp view of the Universe.

And what's more, Hubble can see ultraviolet and near-infrared light. This light just cannot be seen by ground-based telescopes because it is blocked by the atmosphere. (Dr. J. not in view)

Zoom in on and fly around Hubble Space Telescope.



http://www.spacetelescope.org/vid eos/html/heic0720b.html

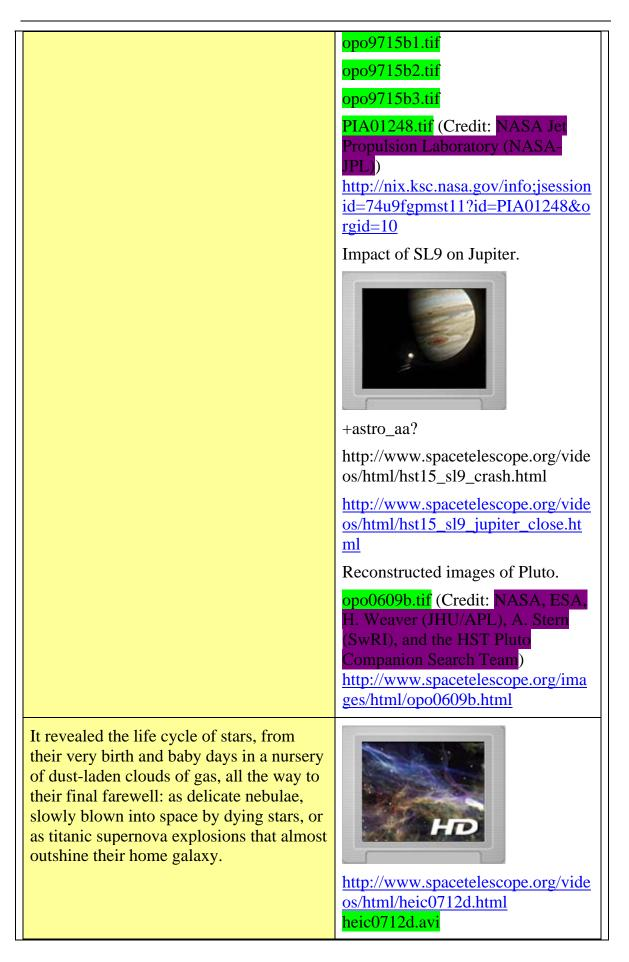


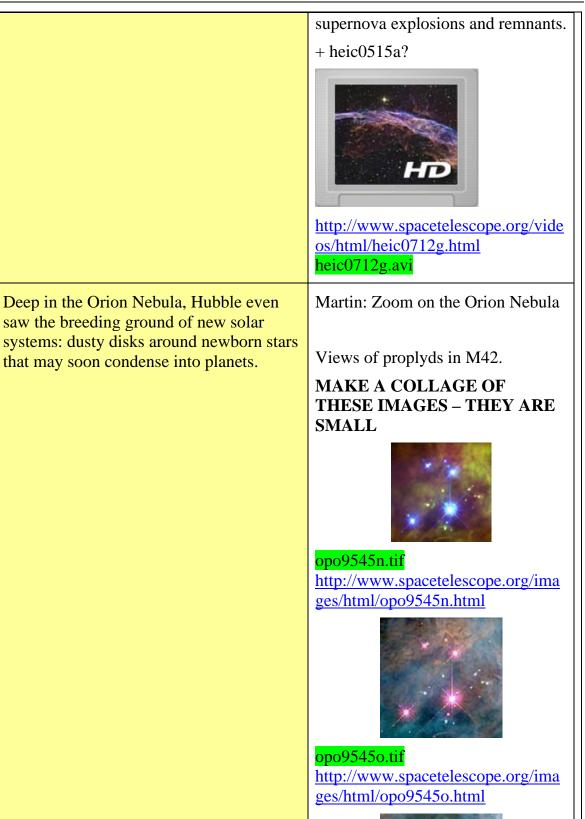
http://www.spacetelescope.org/vid eos/html/hubblecast06d.html hubblecast06d.avi

http://www.spacetelescope.org/vid eos/html/hubblecast06e.html hubblecast06e.avi

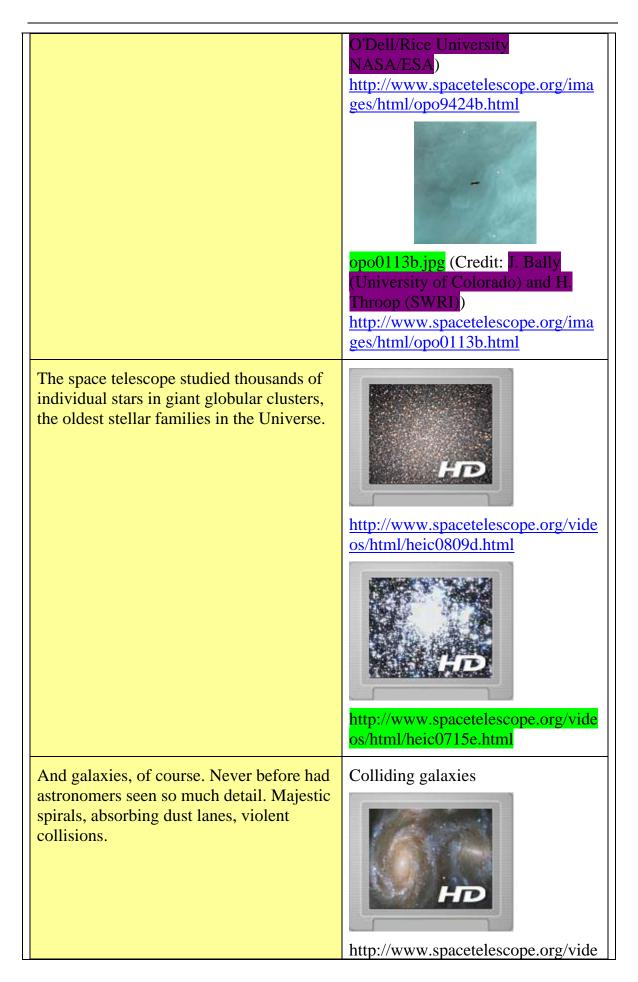
http://www.spacetelescope.org/vid eos/html/hubblecast06f.html

	hubblecast06f.avi
	FULL SCREEN
Cameras and spectrographs, some as big as a telephone booth, dissect and register the light from distant cosmic shores.	http://www.spacetelescope.org/vid eos/html/hubblecast10b.html hubblecast10b.avi
Just like any ground-based telescope, Hubble is upgraded from time to time. Spacewalking astronauts carry out servicing missions. Broken parts get refurbished. And older instruments get replaced with newer and state-of-the-art technology.	Footage of servicing missions. Susan.M.Hendrix@nasa.gov <u>http://www.nasa.gov/mission_page</u> <u>s/hubble/servicing/SM4/multimedi</u> <u>a/index.html</u>
Hubble has become the powerhouse of observational astronomy. And it has transformed our understanding of the cosmos.	More fly around Hubble, until it points right at you. Zoom in on the mirror, looking out to the stars. Hst15_big_bang_to_hubble.avi
1:04 (38)	Hubble images:
Narrator : With its keen eyesight, Hubble	Changing seasons on Mars.
observed seasonal changes on Mars a	opo9715b.jpg (Credit: Phil James
cometary impact on Jupiter an edge-on view of Saturn's rings and even the surface of tiny Pluto.	(Univ. Toledo), Todd Clancy (Space Science Inst., Boulder, CO), Steve Lee (Univ. Colorado), and NASA/ESA)
	http://www.spacetelescope.org/ima ges/html/opo9715b.html
	+images_d?

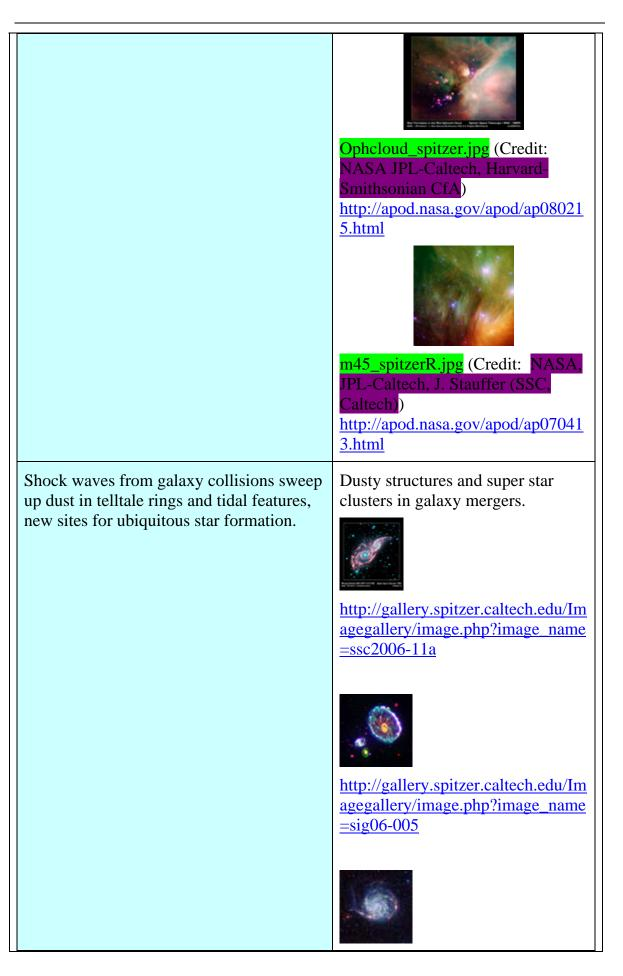




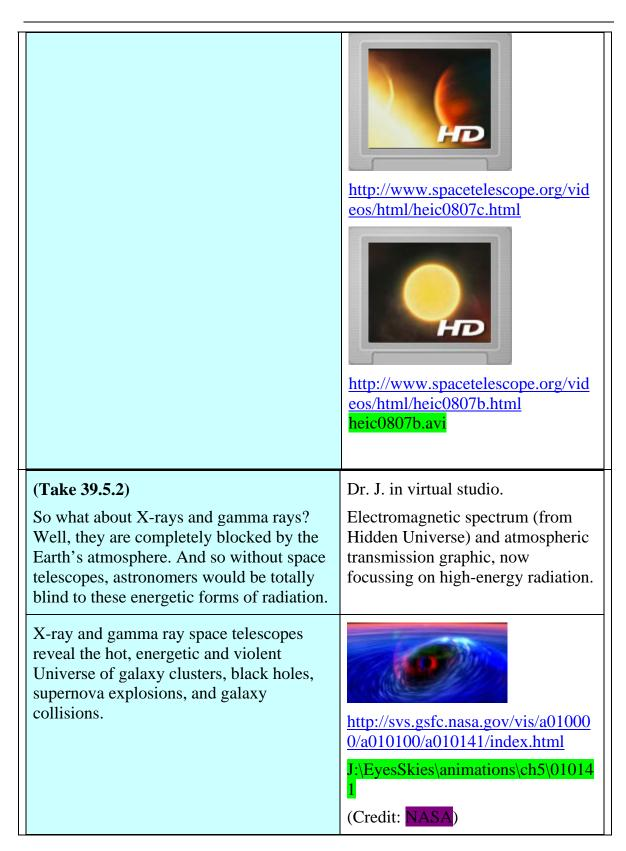




	os/html/heic0810c.html
Extremely long exposures of blank regions of sky even revealed thousands of faint galaxies billions of light-years away. Photons that were emitted when the Universe was still young. A window into the distant past, shedding new light on the ever-evolving cosmos.	Hubble Deep Field fly-through Heic0714g
2:16 (39) (Take 39.1.2) Dr. J: Hubble is not the only telescope in space.	Dr. J. in front of MR image wall. Background: Hubble flies out of view
This is NASA's Spitzer Space Telescope, launched in August 2003. In a way, it is Hubble's equivalent for the infrared.	and Spitzer flies into view. [we should have HD footage already?]
(Take 39.2.1) Spitzer has mirror that is only 85 centimetres across. But the telescope is hiding behind a heat shield that protects it from the Sun. And its detectors are tucked away in a dewar filled with liquid helium. Here the detectors are cooled down to just a few degrees above absolute zero making them very very sensitive.	Footage of Spitzer. Exploded view of telescope. <u>http://www.spitzer.caltech.edu/feat</u> <u>ures/hd/index.shtml</u> <u>http://www.spitzer.caltech.edu/feat</u> <u>ures/hd/files/Showcase4_XPlanets- HD.m4v</u>
Spitzer has revealed a dusty Universe. Dark, opaque clouds of dust glow in the infrared when heated from within.	Full screen: Glowing dust clouds. (Dr. J. no longer visible)



	http://gallery.spitzer.caltech.edu/Im agegallery/image.php?image_name =ssc2008-14a
(Take 39.3.3) Dust is also produced in the aftermath of a star's death. Spitzer found that planetary nebulae and supernova remnants are laden with dust particles, the prerequisite building blocks of future planets.	Infrared images of planetary nebulae and supernova explosions.
At other infrared wavelengths, Spitzer can also see right through a dust cloud, revealing the stars inside, hidden in their dark cores.	Spitzer view of 'dust-cloaked' star forming region. ssc2008-03a1.jpg (Credit: NASA/ JPL-Caltech / CfA) http://cosmiclog.msnbc.msn.com/ar chive/2008/02/12/659870.aspx
(Take 39.4.3) Finally, the space telescope's spectrographs have studied the atmospheres of extrasolar planets – gas giants like Jupiter, that race around their parent stars in just a few days.	Animation of transiting planet, combined with representation of Spitzer observations (?). http://www.spitzer.caltech.edu/feat ures/hd/files/Showcase4_XPlanets- HD.m4v AND/OR





http://www.spacetelescope.org/vide os/html/heic0810c.html heic0810.avi

(Take 39.5.2 Pu 4)

They are very hard to build, though. Energetic radiation passes right through a conventional mirror. X-rays can only be focused with nested mirror shells made of pure gold. And gamma rays are studied with sophisticated pinhole cameras, or stacked scintillators that give off brief flashes of normal light when struck by a gamma ray photon. Images of nested mirrors and of gamma-ray detectors.



<mark>S68-03354.jpg</mark> (Credit: NASA Johnson Space Center (NASA-JSC))

http://nix.larc.nasa.gov/info;jsessio nid=4f18bpr50av80?id=S68-03354&orgid=8



STS037-51-006.jpg (Credit: NASA Johnson Space Center (NASA-JSC))

http://nix.larc.nasa.gov/info;jsessio nid=4f18bpr50av80?id=STS037-51-006&orgid=8



KSC-01PP-0192.jpg (Credit: NASA Kennedy Space Center (NASA-KSC))

http://nix.larc.nasa.gov/info;jsessio nid=4f18bpr50av80?id=KSC-01PP-

	<u>0192&orgid=5</u>
(Take 39.6.4 (39.6.2 also good))	Footage / animation of CGRO.
In the 1990s, NASA operated the Compton Gamma Ray Observatory. At the	cgro_iau.tar.gz
time, it was the largest and most massive scientific satellite ever launched. A fully	Zipped file in images folder
fledged physics lab in space.	Deorbit_AEOS-CGRO.mpg
	cgro_vvu.mov
	Deploy_CGRO.jpg
	Cartoon_CGRO.tif
	cgro_0003356.jpg
	cgro_9134213.jpg
	CGRO_launch.tif
	CGRO_line_labels.tif
	Deploy_CGRO.jpg Poster_CGRO.tif
	CGRO_line_nolabels.tif
	[e-mailed newman@lheamail.gsfc.nasa.gov 23/07/08 and 30/07/08]
	[<mark>e-mailed</mark> <u>myersjd@lheamail.gsfc.nasa.gov</u> 04/08/08]
	[e-mailed <u>gehrels@milkyway.gsfc.nasa.gov</u> 04/08/08]
	john.d.myers@nasa.gov e-mailed 05/08/08 – will
In 2008, Compton was succeeded by GLAST: the Gamma Ray Large Area	Launch of GLAST; animation of GLAST in orbit.
Space Telescope. It will study everything in the high-energy Universe from dark matter to pulsars.	Launch: ksc_061108_glast_launch_1080i.m ov http://www.nasa.gov/multimedia/h
	<u>d/index.html</u>



	http://svs.gsfc.nasa.gov/vis/a00000 0/a003400/a003439/index.html animations\ch6\003439 animations\ch6\010164_without_m ap (Credit: NASA/Goddard Space Flight Center Scientific Visualization Studio) Animation: animations\ch6\003439_2
(Take 39.7.2) Meanwhile, astronomers have two X-ray telescopes in space. NASA's Chandra X- ray Observatory and ESA's XMM-Newton Observatory are both studying the hottest places in the Universe.	Footage of Chandra and XMM- Newton. From Kim and Megan O:\VIDEO\EyesSkies\videos06\ CXO_Bshot_AprilHobart/ O:\VIDEO\EyesSkies\videos06\ CXO_Bshot_DanaBerry/ XMM1111.jpg http://www.esa.int/esaCP/ESAPPM F18ZC_index_1.html#subhead1
 4:46 (40) Narrator: This is what the sky looks like with X-ray vision. Extended features are clouds of gas, heated 	Chandra Milky Way mosaic (zoom / pan).
Extended features are clouds of gas, heated to millions of degrees by shock waves in supernova remnants.	
The bright point sources are X-ray binaries: neutron stars or black holes that suck in matter from a companion star. This hot, infalling gas emits X-rays.	gcenter_xray_rgb.ps (Credit: NASA/UMass/D.Wang et al.) Binary black holes?

	http://svs.gsfc.nasa.gov/vis/a01000 0/a010100/a010140/index.html animations\ch5\010140 (Credit: NASA)
Likewise, X-ray telescopes reveal supermassive black holes in the cores of distant galaxies. Matter that spirals inward gets hot enough to glow in X-rays just before it plunges into the black hole and out of sight.	X-ray image of distant galaxy, transforming into animation of matter falling into supermassive black hole.
Hot but tenuous gas also fills the space between individual galaxies in a cluster. Sometimes, this intracluster gas is shocked and heated even more by colliding and merging galaxy clusters.	X-ray images / representations of intracluster gas.

Even more exciting are gamma ray bursts, the most energetic events in the Universe. These are catastrophic terminal explosions of very massive, rapidly spinning stars. In less than a second, they release more energy than the Sun does in 10 billion years.	Animation of a GRB (from precursor to afterglow). OR
 5:48 (41) (Take 41.1.2) Dr. J: Hubble, Spitzer, Chandra, XMM-Newton and GLAST are all versatile giants. But some space telescopes are much smaller and have much more focused missions. 	Dr. J. in front of MR image wall. Background: images of big space telescopes. O:VIDEO\EyesSkies\videos06\ CXO_Bshot_AprilHobart/ O:VIDEO\EyesSkies\videos06\ CXO_Bshot_DanaBerry/
Take COROT, for example. This French satellite is devoted to stellar seismology and the study of extrasolar planets.	Footage of COROT's planet detection technique.

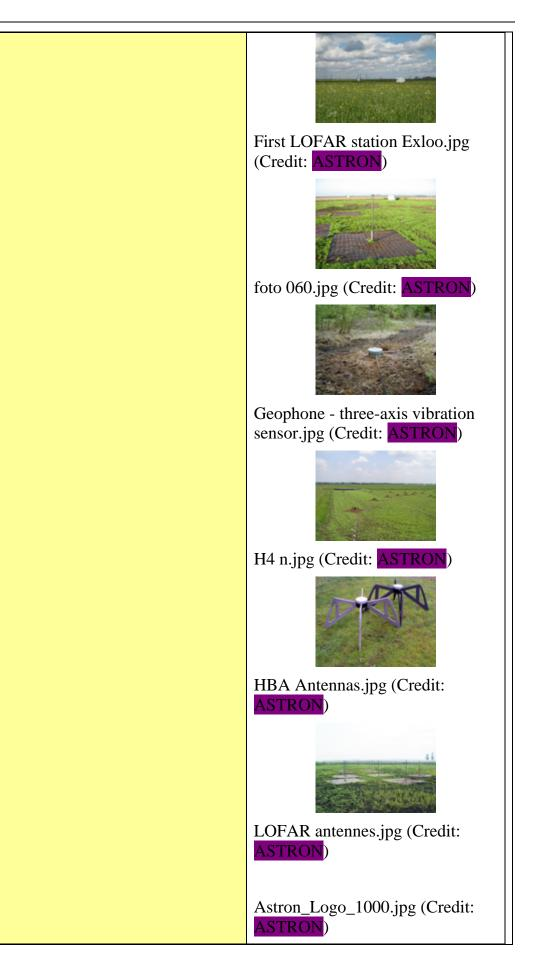
	corot_2_hires.jpg (Credit: ESA/CNES/D. Ducros) http://www.esa.int/esa- mmg/mmg.pl?b=b&keyword=CO ROT&single=y&start=9http://www.esa.int/esa- mmg/mmg.pl?b=b&keyword=CO ROT&single=y&start=2http://www.esa.int/esa- mmg/mmg.pl?b=b&keyword=CO ROT&single=y&start=34[e-mailed francoise.bailly- poirot@cnes.fr 04/08/08] sequence_complete_courbe_15110 5.movanim_corot_ecorche_1205.mov
Or NASA's Swift satellite, a combined X- ray and gamma ray observatory designed to unravel the mystery of gamma ray bursts.	Footage of Swift. J:\EyesSkies\animations\ch6\SWIF T animation (Credit: NASA/Goddard Space Flight Center Scientific Visualization Studio) ONLY HAVE STANDARD DEFINITION

(Take 41.2.1)	Footage of WMAP and its results:
And then there's WMAP, the Wilkinson Microwave Anisotropy Probe. In just over two years in space, it had already mapped the cosmic background radiation to	·· ·
unprecedented detail. WMAP gave cosmologists the best view yet of one of	<u>http://svs.gsfc.nasa.gov/vis/a01000</u> <u>0/a010100/a010121/index.html</u>
the earliest phases of the Universe, more than 13 billion years ago.	animations\ch6\010121
	(Credit: NASA) also:
	http://svs.gsfc.nasa.gov/vis/a01000 0/a010100/a010123/index.html
	animations\ch6\010123
	(Credit: NASA) http://svs.gsfc.nasa.gov/vis/a01000
	0/a010100/a010122/index.html animations\ch6\010122
	(Credit: NASA)
Opening up the space frontier has been one of the most exciting developments in the history of the telescope. So what's next? (6:39)	
7. What's next? (06:04)	
In Arizona, the first mirror has been cast for the Giant Magellan Telescope. This huge instrument will be built at the Las Campanas Observatory in Chile. Its seven mirrors, each well over eight metres across, will be arranged like the petals of a flower.	
And together they will capture more than	CompleteGMTAnim2.mov (Courtesy of Carnegie

four times the amount of light any current telescope can catch.	Observatories) THIS IS THE SAME VIDEO, BUT WITH AN EXTRA SHORT SHOT WITH STARS REFLECTED OFF THE MIRRORS Low
	GMT-AE-Full-D1-CL.mov (Low) F-D1-CL.mov (Courtesy of Carnegie Observatories) GMT-Wide-sun.tif (Courtesy of Carnegie Observatories)
The Californian Thirty Meter Telescope, planned for 2015, is more like a giant version of Keck. Hundreds of individual segments make up one enormous mirror as tall as a six-storey apartment.	Animation of TMT. O:\VIDEO\EyesSkies\videos03\ Ch.3_tmt_animation.avi Or:
	Ch.3_26_TMT_Concept_1.jpg (Credit: the TMT Observatory Corporation)
	Ch.3_32_TMT_Concept_tertiar
	y_and_primary_mirrors.jpg (Credit: the TMT Observatory Corporation)

In Europe, plans are ready for a European Extremely Large Telescope. At 42 metres in diameter, its mirror will be as large as an Olympic swimming pool - twice the surface area of the Thirty Meter Telescope.	Ch.3_29_TMT_Concept_4.gif (Credit: the TMT Observatory Corporation) Animation of E-ELT. E_ELT.avi NEW ELT anis from Herbert in 1080p (for Koenig)!
These future monsters, optimised for infrared observations, will all be outfitted with sensitive instruments and adaptive optics.	More E-ELT Extra stills: Ch.2_15_ELT_Concept.jpg Ch.2_16_ELT_Concept.tif Ch.2_17_ELT_Concept.tif
They should reveal the very first generation of galaxies and stars in the history of the Universe.	Simulations of ELT science.
Moreover, they may provide us with the first true picture of a planet in another solar	Simulations of exoplanet detection.

system.	http://www.eso.org/gallery/v/Vide os/ESO_ENGL.flv.html (1.57)
For radio astronomers, 42 meters is peanuts. They hook up many smaller instruments to synthesise a much larger receiver.	Image of radio antenna; zoom out to show it to be part of an array.
In the Netherlands, the Low Frequency Array, or LOFAR, is under construction. Fibre optics will connect 30 000 antennas to a central supercomputer. The novel design has no moving parts, but it can observe in eight different directions simultaneously.	LOFAR footage DVD Footage requested from: boekhorst@astron.nl signaalverwerkingskast LOFAR.jpg (Credit: ASTRON) aardappelplanten plus sensor.jpg (Credit: ASTRON) Agro sensor.jpg (Credit: ASTRON) Agro sensor.jpg (Credit: Astron)
	April 2007.png (Credit: ASTRON)



	[boekhorst@astron.nl] LOFAR animation at lower right of <u>http://www.lofar.org/p/geninfo.ht</u> <u>m</u>
LOFAR technology will probably find its way into the Square Kilometre Array, which is now topping the wish-list of radio astronomers. The international array will be built in Australia or South Africa. Large dish antennas and small receivers will team up to provide incredibly detailed views of the radio sky. And with a total collecting area of one square kilometre, the new array will be by far the most sensitive radio instrument ever constructed.	animations. skaAnimation_high.mpg SKA_3.tif (greenwood@skatelescope.org) (Credit: SKA Program Development Office under contract to Xilostudios) Through Helen sim: Colin Greenwood Executive Officer SKA Program Development Office Jodrell Bank Centre for Astrophysics Rm 3.116, Alan Turing Building the University of Manchester Oxford Road Manchester M13 9PL, UK Tel: +44 (0)161 275 4063 Fax: +44 (0)161 275 4049 Email: greenwood@skatelescope.org
	Web: <u>www.skatelescope.org</u>

Evolving galaxies, powerful quasars, blinking pulsars – no single source of radio waves will be safe from the spying eyes of the Square Kilometre Array. The instrument will even look for possible radio signals from extraterrestrial civilisations.	SKA science. SKA science. SKA science. Mttp://svs.gsfc.nasa.gov/vis/a010000 /a010200/a010205/index.html animations\ch7\010205 (Credit: NASA/Goddard Space Flight Center Conceptual Image Lab)
And what about space?	
Well, after its fifth and final servicing mission, the Hubble Space Telescope will be on active duty until 2013 or so. Around that time, its successor will be launched.	Footage of HST servicing. http://science.nationalgeographic.c om/science/wallpaper/first-service- mission.html Ariane 5 launch. launch-ariane-atv-2008-03- 09_qt_high.mov (Credits: ESA) (super low) http://www.esa.int/esa- mmg/mmg.pl?b=b&type=V&singl e=y&start=38&size=b
Meet the James Webb Space Telescope, a space infrared observatory named after a former NASA administrator.	http://svs.gsfc.nasa.gov/vis/a01000 0/a010100/a010124/index.html animations\ch7\JWST1 (Credit: NASA) animations\ch7\JWST2 (Credit: NASA/Goddard Space Flight Center Conceptual Image Lab

	jwst_720p.m2v (Credit: NASA/Goddard Space Flight Center Conceptual Image Lab) (low)
	O:\VIDEO\EyesSkies\videos07\08j wstb_depall_dv.mov O:\VIDEO\EyesSkies\videos07\de
	ployment.mov O:\VIDEO\EyesSkies\videos07\jw st_telescope_stowqt.mov
	O:\VIDEO\EyesSkies\videos07\JW STAnimation.mpg Extra footage: WEBB DVD
Once in space, its 6.5 metre segmented mirror unfolds like a blooming flower – one seven times as sensitive as Hubble's.	Closeup of mirror deployment.
A large sunshade keeps the optics and the low-temperature instruments in permanent shadow, allowing them to operate near a whopping minus 233 degrees Celsius.	Closeup of sunshade and instruments.
	Extra:
	jwst_new6(nasa).tif OR jwst_new6.jpg (Credit: NASA (Northup Grumman, ESA & CSA) http://www.jwst.nasa.gov/images_j wst.html

The James Webb Space Telescope won't orbit the Earth. Instead, it will be parked 1.5 million kilometres from our planet, in a wide orbit around the Sun.	Animation showing JWST's orbit. Jwst_g?
Half a century ago, the Hale telescope on Palomar Mountain was the largest in history. Now, an even bigger one will be flying into the depths of space.	hale_5m_outsidefull.mov Zoom out to show more and more surrounding Universe.
We can only speculate about the exciting discoveries it will make. Stay tuned!	
 3:27 (43) (Part 1: 43.1.6 Part 2: 43.1.7) Dr. J: Meanwhile, creative engineers come up with revolutionary designs for new telescopes all the time. 	Dr. J. in virtual studio.
In Canada, scientists have built a so-called "liquid mirror telescope". In this kind of telescope the starlight is reflected not by a solid mirror but rather by the curved surface of a rotating reservoir of liquid mercury. Because of their design, mercury telescopes can only look straight up, but their advantage is that they're relatively cheap and easy to build.	Images of LMT: 180718main_3-7-m1.JPG (Credit: Guy Plante (Laval)) http://www.nasa.gov/centers/ames/ multimedia/images/2007/liquidmir ror.html Images/2007/liquidmir ror.jpg (Credit: Paul Hickson (UBC)) Low

Radio astronomers want to put a LOFAR- like array of small antennas onto the surface of the Moon, as far away as possible from terrestrial sources of interference.	Animation of radio telescope on moon
Who knows, one day there might even be a big optical telescope on the far side of the Moon.	and of big optical telescope on moon. OR just Moon: Image: Constraint of the second sec
And using space telescopes and occulting disks, X-ray astronomers hope to improve their eyesight tremendously in the future. They may even succeed in imaging the very edge of a black hole.	Images of future x-ray space telescopes and what it might deliver.
4:11 (44) Narrator: One day, the telescope may answer one of the most profound questions puzzling humanity: are we alone in the	Zoom in on nebula.

Universe?	http://www.spacetelescope.org/vid eos/html/heic0715c.html (Credit: ESA/Hubble (M. Kornmesser & L. L. Christensen)) heic0715c.avi
We know that there are other solar system out there. We suspect there are even plane like Earth, with liquid water. But is ther life?	ets Earth-like planets.
Locating such extrasolar planets proves difficult. They are often hidden from astronomers by the intense light radiated to their mother stars. Interferometers launched into the darkness of space may provide a novel answer.	[e-mailed Randal K Jackson@ipl nasa gov
Right now NASA is considering a project called the Terrestrial Planet Finder. And i Europe, scientists are designing the Darw Array.	n OR
	http://www.spacetelescope.org/vid eos/html/heic0720e.html (Credit: ESA/Hubble (M. Kornmesser & L. L. Christensen) heic0720e.avi

	http://www.spacetelescope.org/vid eos/html/heic0720d.html (Credit: ESA/Hubble (M. Kornmesser & L. L. Christensen)) heic0720d.avi IIIIIIIIIIIIIIIIIIIIIIIIIIIIIIIIIIII
Six space telescopes orbit the Sun in formation. Lasers control their mutual distances to the nearest nanometre. Together they have incredible resolving power, cancelling out the light from overbearing stars so scientists can actually see Earth-like planets around other stars.	More of the same; simulations of planet detections.
Next astronomers must study the light reflected by the planet. It carries the spectroscopic fingerprint of the planet's atmosphere.	Images of Earth-like planets. 218069main_HSTMethaneunlabeled_ 20080319_HI.jpg Image: the state of the st

	eos/html/hst15_exoplanet.html
	http://www.nasa.gov/mission_page s/hubble/science/exoplanet_transit. html
Who knows, in 15 years time we may detect the signatures of oxygen, methane and ozone. The signposts of life.	Zoom in: images of possible life forms. (MARTIN)
 5:19 (45) (Take 45.1.7) Dr. J: The Universe is full of surprises. The sky never ceases to impress. 	Night sky above horizon; silhouette figure walks outside and points telescope. (Dr. J. not in view)
	FAST MOTION, FAST MUSIC
	Slowly rotating sky.
	USE Bernd Proschold
No wonder that hundreds of thousands of amateur astronomers across the globe go out every clear night to marvel at the cosmos.	USE Babak-MM2.avi (7 seconds long)
	Babak-MM4.avi and Babak- MM5.avi are also good, but both are fast and a bit jumpy when slowed down (TWAN footage)
	(Additional: Stellafane footage.
	http://www.ct- astronomer.com/stellafane2006.ht m
	summit pan 1.jpg (Credit: Phil Harrington)

	summit pan 3.jpg (Credit: Phil Harrington)
	summit pan 4.jpg (Credit: Phil
	Harrington)
	Stellafane_panorama01.jpg (Phil Harrington)
	Stellafane_panorama03.jpg (Phil Harrington <u>Webmaster@Stellafane.com</u>) <u>http://stellafane.org/post_conv/200</u> <u>5_conv/2005_conv.html</u>)
Their telescopes are much better than the instruments used by Galileo. Their digital	Examples of amateur results. <u>http://www.ct-</u>
images even surpass the photographic images taken by professionals just a few decades ago.	astronomer.com/astrophotos.htm http://astrosurf.com/sguisard/
	SGU-Cone-Rosette-STL-200mm- M-cp8.jpg
	and the second
	SGU-Baade_Window-STL- 300mm-M-cp8.jpg
	SGU-Etacar-070513-FS128-STL- H15x20m-RVB8x10m-VRGLL-L-

	cp8.jpg	
	SGU-LMC-300mm-V5-M-cp8.jpg	
	SGU-rhooph-060402-fsq- 50x5min-800A-S-ps-cp.jpg	
	SGU-ic434-v2_filtered-ps2-S.jpg	
Astronomers' quest for cosmic understanding, their telescopic exploration of the Universe, is only 400 years old. There's still a lot of uncharted territory out there. (6:04)	Mosaic of nice space images; more and more images are added (they become smaller and smaller), until a grid of many dozens of images is visible.	
8. Postlude (00:46)		
0:00 (46)Narrator: We've come a long way since Galileo began charting the heavens with his telescope four centuries ago.Today we still observe the Universe with telescopes, not only from Earth but in the limitless regions of space.	http://www.spacetelescope.org/vide os/html/heic0719f.html (Credit: ESA/Hubble (M. Kornmesser & L. L. Christensen)) heic0719f.avi BUT replace Messier etc w. Lipperhey, Janssen, Galileo, Kepler, Newton etc.	
The seed of humanity lies in our seemingly endless supply of ingenuity and curiosity. We have just begun answering some of the greatest questions conceived. We have charted over 300 planets around other stars	TWAN footage End: Visuals: Stars moving above telescopes	

in our own Milky Way and located organic molecules on planets around far flung stars.	SGU_Zodiacal_Light_and_Milky_ Way_1280x720.wmv
These incredible discoveries may seem like the zenith of human exploration, but the best is undoubtedly yet to come You too can join the discoverers.	Bernd Proschold:
Look up and wonder. 00:46	
	END TITLES

This movie is dedicated to ...

Executive producer/director Lars Lindberg Christensen, ESA/ESO

Art director/production designer Martin Kornmesser, ESA/ESO

3D animations & rendering Martin Kornmesser, ESA/ESO Luis Calcada, ESO

> **DVD Authoring** Andre Roquette

Written by Govert Schilling Lars Lindberg Christensen, ESA/ESO

> Researcher Laura Simurda, ESA/ESO

Editing Martin Kornmesser, ESA/ESO Cinematographer Peter Rixner

Music & Sound Effects by movetwo - Axel Kornmesser & Markus Löffler

> Sound engineering and Mix Peter Rixner, www.perix.de

Lead scientist Dr. J a.k.a. Dr. Joe Liske (ESO)

> Stunt coordinator NN

> English Narration Howard Cooper

German Narration

Greek Narration Manolis Zoulias & Dionysios Simopoulos

Translations

SUOMI

FRANÇAIS Celine Peroux (European Southern Observatory)

DEUTSCH

EΛΛΗΝΙΚΑ Manolis Zoulias (Academy of Athens, Greece)

Thanks to American Institute of Physics/Emilio Segrè Visual Archives Chandra X-ray Observatory Center Hale Observatories NASA Space Telescope Science Institute Spitzer Science Centre The World at Night Museum Boerhaave (Leiden)

In particular thanks to

Lars Bachmann (SDC) Robert Hurt (NASA/SSC) Anne Rhodes Pedro Russo

Frank Summers (NASA/STScI) Babak Tafreshi

And of course: our families!

www.eyesontheskies.org • www.spacetelescope.org • www.astronomy2009.org